

### UltraTEC™ UTX Series Thermoelectric Cooler

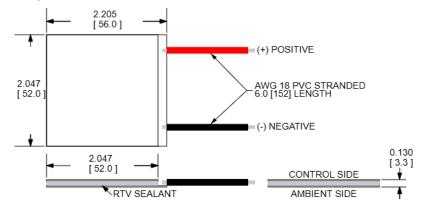
The UTX15-24-F2-5252-TA-RT-W6 is a high-performance thermoelectric cooler that is assembled with advanced thermoelectric materials and can boost cooling capacity by up to 10%. The UltraTEC UTX Series features a higher thermal insulating barrier when compared to standard materials creating a maximum temperature differential ( $\Delta T$ ) of 71.7 °C at Qc = 0. It has a maximum Qc of 251.2 Watts when  $\Delta T$  = 0.

#### **Features**

- High heat pump density
- Precise temperature control
- Reliable solid-state operation
- No sound or vibration
- DC operation
- RoHS-compliant

#### **Applications**

- Spot Cooling for Industrial Lasers & Dptics
- Thermoelectric Cooling for Projection Lasers



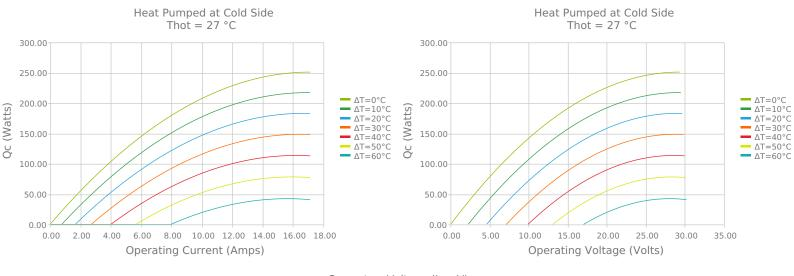
CERAMIC MATERIAL: Al₂O₃ SOLDER CONSTRUCTION: 138°C, BiSn

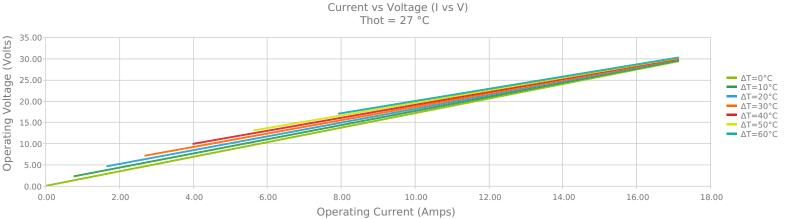
INCHES [ MM ]

Note: Allow 0.020 in [0.5 mm] around perimeter of the thermoelectric cooler and lead wire attachment to accommodate sealant

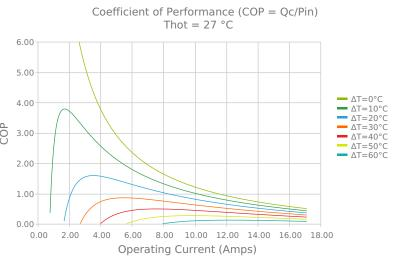
## **ELECTRICAL AND THERMAL PERFORMANCE**

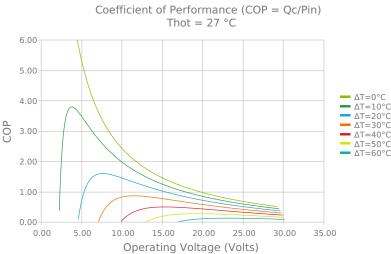
For maximum performance, be sure to orient the CONTROL side of the TEC against the application to be managed and the AMBIENT side against the heat sink or other heat rejection method. The CONTROL side is always opposite the side with lead attachments. Lead attachment is a passive heat loss and less impactful if located on the side that attaches to the heat exchanger.

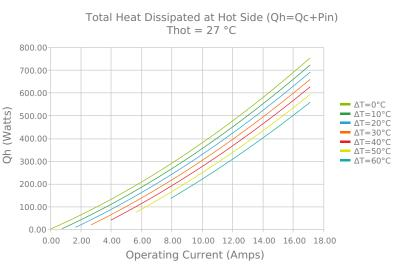


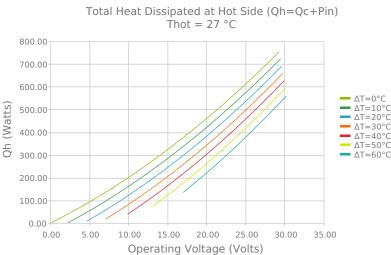


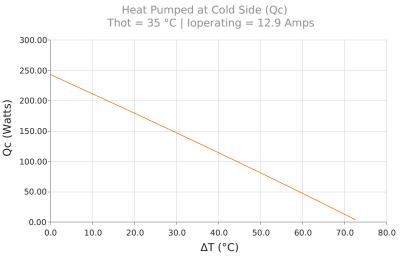


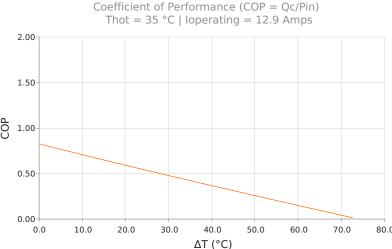














## **SPECIFICATIONS**

 $Qcmax (\Delta T = 0)$ 

 $\Delta T max (Qc = 0)$ 

Imax (I @ \Delta Tmax)

Vmax (V @  $\Delta$ Tmax)

**Module Resistance** 

**Max Operating Temperature** 

Weight

27.0 °C	35.0 °C	50.0 °C
251.2 Watts	258.2 Watts	270.3 Watts
71.7°C	74.8°C	80.4°C
15.3 Amps	15.2 Amps	14.9 Amps
27.8 Volts	28.8 Volts	30.8 Volts
1.71 Ohms	1.79 Ohms	1.93 Ohms
80 °C		
47.0 gram(s)		

#### **FINISHING OPTIONS**

Suffix	Thickness	Flatness / Parallelism	Hot Face	<b>Cold Face</b>	<b>Lead Length</b>
TA	$3.300 \pm 0.025 \text{ mm}$ $0.130 \pm 0.0010 \text{ in}$	0.025 mm / 0.025 mm 0.001 in / 0.001 in	Lapped	Lapped	152.4 mm 6.00 in

## **SEALING OPTIONS**

Suffix	Sealant	Color	<b>Temp Range</b>	Description
RT	RTV	Translucent or White	-60 to 204°C	Non-corrosive, silicone adhesive

#### **NOTES**

- 1. Max operating temperature: 80°C
- 2. Do not exceed Imax or Vmax when operating module
- 3. Reference assembly guidelines for recommended installation
- 4. Recommended to be used with a liquid heat exchanger on the hot side

Any information furnished by Laird and its agents, whether in specifications, data sheets, product catalogues or otherwise, is believed to be (but is not warranted as being) accurate and reliable, is provided for information only and does not form part of any contract with Laird. All specifications are subject to change without notice. Laird assumes no responsibility and disclaims all liability for losses or damages resulting from use of or reliance on this information. All Laird products are sold subject to the Laird Terms and Conditions of sale (including Laird's limited warranty) in effect from time to time, a copy of which will be furnished upon request.

© Copyright 2025 Laird Thermal Systems, Inc. All rights reserved. Laird™, the Laird Ring Logo, and Laird Thermal Systems™ are trademarks or registered trademarks of Laird Limited or its subsidiaries.

UltraTEC™ is a trademark of Laird Thermal Systems, Inc. All other marks are owned by their respective owners.

Revision: 01 Date: 06-07-2023

Print Date: 02-22-2025

# **Mouser Electronics**

**Authorized Distributor** 

Click to View Pricing, Inventory, Delivery & Lifecycle Information:

**Laird Thermal Systems:** 

387004720