CMKD4448

SURFACE MOUNT TRIPLE ISOLATED HIGH SPEED SILICON SWITCHING DIODES





www.centralsemi.com

DESCRIPTION:

The CENTRAL SEMICONDUCTOR CMKD4448 type contains three (3) Isolated High Speed Silicon Switching Diodes, manufactured by the epitaxial planar process, epoxy molded in an ULTRAmini™ surface mount package, designed for applications requiring high speed switching applications.

MARKING CODE: K48

MAXIMUM RATINGS: (T _A =25°C)	SYMBOL		UNITS
Continuous Reverse Voltage	v_{R}	75	V
Peak Repetitive Reverse Voltage	V_{RRM}	100	V
Continuous Forward Current	ΙF	250	mA
Peak Repetitive Forward Current	I _{FRM}	500	mA
Peak Forward Surge Current, tp=1.0µs	I _{FSM}	4.0	Α
Peak Forward Surge Current, tp=1.0s	I _{FSM}	1.0	Α
Power Dissipation	P_{D}	325	mW
Operating and Storage Junction Temperature	T _J , T _{stg}	-65 to +175	°C
Thermal Resistance	Θ_{JA}	461	°C/W

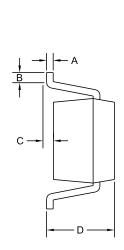
SYMBOL	AL CHARACTERISTICS PER DIODE: TEST CONDITIONS	MIN	MAX	UNITS
I_{R}	V _R =20V		25	nA
BV_R	I _R =5.0μA	75		V
BV_R	I _R =100μA	100		V
V_{F}	I _F =100mA		1.0	V
C_T	$V_R=0$, $f=1.0MHz$		4.0	pF
t _{rr}	$I_R = I_F = 10 \text{mA}$, $I_{rr} = 1.0 \text{mA}$, $R_L = 100 \Omega$		4.0	ns

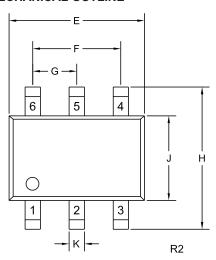
CMKD4448

SURFACE MOUNT TRIPLE ISOLATED HIGH SPEED SILICON SWITCHING DIODES

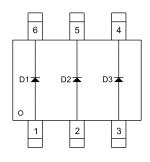


SOT-363 CASE - MECHANICAL OUTLINE





PIN CONFIGURATION



DIMENSIONS							
	INCHES		MILLIMETERS				
SYMBOL	MIN	MAX	MIN	MAX			
Α	0.004	0.010	0.10	0.25			
В	0.005	-	0.12	-			
С	0.000	0.004	0.00	0.10			
D	0.031	0.043	0.80	1.10			
E	0.071	0.087	1.80	2.20			
F	0.051		1.30				
G	0.026		0.65				
Н	0.075	0.091	1.90	2.30			
J	0.043	0.055	1.10	1.40			
K	0.006	0.012	0.15	0.30			

SOT-363 (REV: R2)

LEAD CODE:

- 1) Anode D1
- 2) Anode D2
- 3) Anode D3
- 4) Cathode D3
- 5) Cathode D2
- 6) Cathode D1

MARKING CODE: K48

R6 (19-September 2011)

OUTSTANDING SUPPORT AND SUPERIOR SERVICES



PRODUCT SUPPORT

Central's operations team provides the highest level of support to insure product is delivered on-time.

- Supply management (Customer portals)
- · Inventory bonding
- · Consolidated shipping options

- · Custom bar coding for shipments
- · Custom product packing

DESIGNER SUPPORT/SERVICES

Central's applications engineering team is ready to discuss your design challenges. Just ask.

- Free guick ship samples (2nd day air)
- Online technical data and parametric search
- SPICE models
- · Custom electrical curves
- · Environmental regulation compliance
- · Customer specific screening
- · Up-screening capabilities

- Special wafer diffusions
- PbSn plating options
- Package details
- Application notes
- · Application and design sample kits
- Custom product and package development

REQUESTING PRODUCT PLATING

- 1. If requesting Tin/Lead plated devices, add the suffix "TIN/LEAD" to the part number when ordering (example: 2N2222A TIN/LEAD).
- 2. If requesting Lead (Pb) Free plated devices, add the suffix "PBFREE" to the part number when ordering (example: 2N2222A PBFREE).

CONTACT US

Corporate Headquarters & Customer Support Team

Central Semiconductor Corp. 145 Adams Avenue Hauppauge, NY 11788 USA

Main Tel: (631) 435-1110 Main Fax: (631) 435-1824

Support Team Fax: (631) 435-3388

www.centralsemi.com

Worldwide Field Representatives: www.centralsemi.com/wwreps

Worldwide Distributors:

www.centralsemi.com/wwdistributors

For the latest version of Central Semiconductor's **LIMITATIONS AND DAMAGES DISCLAIMER**, which is part of Central's Standard Terms and Conditions of sale, visit: www.centralsemi.com/terms

www.centralsemi.com (001)

Mouser Electronics

Authorized Distributor

Click to View Pricing, Inventory, Delivery & Lifecycle Information:

Central Semiconductor: CMKD4448 TR