

In-Cabin Keypad 6 Pushbutton (CAN). Series 09.

Thank you for your order of the Series 09 In-Cabin Keypad!

K09-01.000006 (CANOpen), K09-01.000008 (J1939)

The delivery scope contains

1	In-Cabin Keypad 6 pushbuttons	1pc
	CAN with integrated symbol inserts	
	(without symbols)	
2	Lock washer	1pc
3	Screw	1pc
4	Coupler	1pc

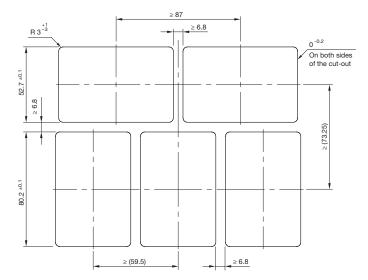
Further information is available at

www.eao.com/09-in-cabin



Mounting cut-out

Mounting cut out 80.0 mm x 53.0 mm Panel thickness 1.0 mm ... 4.0 mm



Connection Tyco plug recess: 1745000-3

Mating connector

Housing 1745000-3 Cage 965601-2

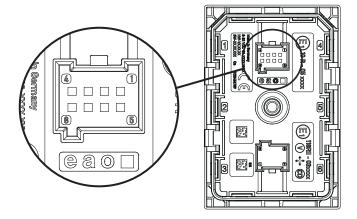
Contacts 5-963715-1 (0.5 – 0.75 mm²),

5-928999-1 (0.25 - 0.35 mm²)

• Pin out

Pin 1 CAN High
Pin 2 WakeUp_Out
Pin 3 LIN

Pin 3 LIN
Pin 4 GND
Pin 5 CAN Low
Pin 6 WakeUp_In
Pin 7 Clamp 30
Pin 8 Clamp 30

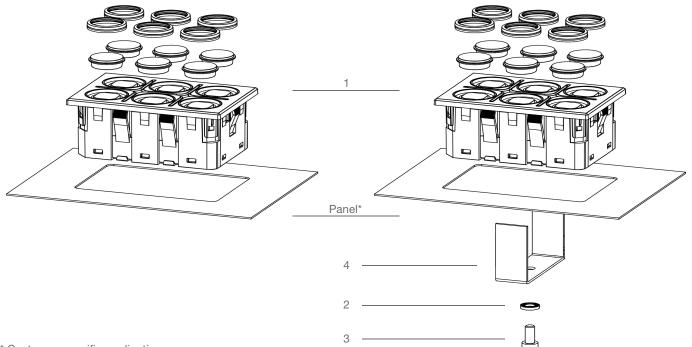


The circuit diagrams can be found in the provided data package.

Mounting instruction

Clip-in version

Screw-in version



* Customer-specific application.

Safety notice!

The Series 09 Rugged Keypad 6 pushbutton (CANopen) can also be used for safety-relevant applications. Thanks to the diagnostic capability through resistance coding (Namur Circuit as optional option), cable breaks and switching states can be detected.

The customer must ensure the functional and product safety conformity of the integration of the keypad. Therefore, the customer must perform all security activities at the integration level of the switch and confirm that all relevant functions are implemented to ensure that the application handles critical issues in a secure manner.

Mouser Electronics

Authorized Distributor

Click to View Pricing, Inventory, Delivery & Lifecycle Information:

EAO:

K09-01.000006 K09-01.000008