


Actuator

02-198.011







02-198.011 Actuator

	_	_		-
ь.	к	()	N	

Front dimension: 36 mm x 24 mm

Front form: rectangular

Front bezel colour: Black

Front bezel material: Plastic

MOUNTING

Design: flush

Mounting cut-out: 21.2 mm x 29.2 mm

Mounting type: Panel mounting

ELECTRICAL CHARACTERISTICS

Contacts: 2 C

Switching voltage and switching

current:

according to UL 250 VAC, 10 A

according to IEC 60947-5-1

AC-12: 400 V, 10 A AC-15: 250 V, 8 A DC-13: 60 V, 1 A AC-15: 24 V, 3 A DC-13: 24 V, 3 A

Rated insulation voltage Ui: 400 VAC/440 VDC according to IEC 60947-5-1

Switching rating: 400 V @ 10 A

Standards: The switches comply with the "Standards for low-voltage switching devices" EN

IEC 60947-5-1

Thermal current Ith: 10 A

MECHANICAL CHARATERISTIC

Terminal: Screw terminal

Contact material: Silver

Switching action: Rest (a) - Momentary

Switching system: Snap-action switching element

Switching system: 1 or 2 self-cleaning snap action switching elements.

1 or 2 double-throw contacts.

Switching positions: 2 positions

Switching angle: 90° right

Mechanical lifetime: 2 Mio. cycles of operation

Operating force: 6 ... 12 N

Tightening torque: Fixing nut max. 0.2 Nm, Screw terminal 0.8 Nm

Weight: 0.055 kg

AMBIENT CONDITION

IP Protection: IP40 front side, IP65 with spray cover, according to IEC 60529

Operating temperature: - 25 °C, mounted as a block, make sure the heat can escape freely

Storage temperature: $-30 \, ^{\circ}\text{C} \, ... \, + \, 85 \, ^{\circ}\text{C}$

Shock resistance: 15 g for 11 ms, according to IEC 60068-2-27

Vibration resistance: 10 g at 10 Hz...2000 Hz, amplitude 1.0 mm, according to IEC 60068-2-6

CERTIFICATE

Approbations: CB (IEC 60947-5-1), CENELEC CCA-NTR (EN 60947-5-1), CSA, DNV, SEV, UL

Conformities: CE, UKCA, 2011 / 65 / EC (RoHS), 2014 / 35 / EU (LVD)

REACH: REACH compliant

RoHS: RoHS compliant

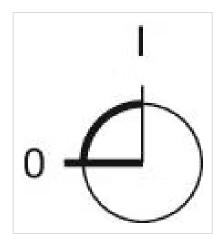
OTHER

Short Description: Actuator, 21.2 mm x 29.2 mm, 36 mm x 24 mm, rectangular, Black, Plastic, 2 C,

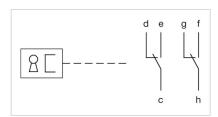
Rest (a) - Momentary, Screw terminal

Product attributes: A = lockable, actuated; can be used with protective cover Part No. 22-925

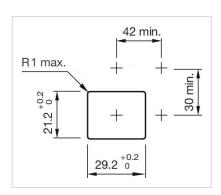
Switching positions:



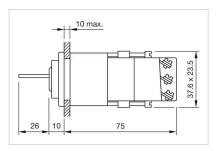
Wiring diagrams:



Mounting cut-outs:



Dimension drawings:



DigiKey Dig

Powered by oemsecrets.com

Mouser Electronics

Authorized Distributor

Click to View Pricing, Inventory, Delivery & Lifecycle Information:

EAO:

02-198.011