
# SHROUDED IDC **HEADER & STACKER**



(2.00 mm) .0787" PITCH • STMM/ZSTMM SERIES

### STMM/ZSTMM

Mates:

TCSD (except -SR)

### **SPECIFICATIONS**

Insulator Material: Black Liquid Crystal Polymer
Terminal Material: Phosphor Bronze Plating: Sn or Au over 50 µ" (1.27 µm) Ni Operating Temp Range: -55 °C to +105 °C with Tin; -55 °C to +125 °C with Gold

### **PROCESSING**

Lead-Free Solderable: SMT Lead Coplanarity: (0.10 mm) .004" max



NO. PINS PER ROW

**PLATING OPTION** 

TAIL OPTION Leave blank for

**OPTION** 

04, 05, 06, 07, 08, 10, 12, 13, 14, 15, 17, 20, 22, 25

(Standard sizes)

= Gold flash on post, Matte Tin on tail

= 10 μ" (0.25 μm) Gold on post, Matte Tin on tail

> -T = Matte Tin

Through-hole -RA

= Right-angle

-SM = Surface Mount

-"XX" = Polarized Position

-LC

= Locking Clip (-SM only) (Manual placement required)

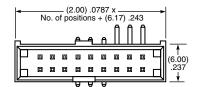
**–K** = (7.50 mm) .295" DIA Film Pick & Place Pad (-SM only)

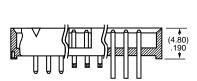
-TR

Tape & Reel (–SM only)

-FR

= Full Reel Tape & Reel (2.29) .090 (must order max. quantity per reel; contact Samtec for quantity breaks) (–SM only)





-SM







T/H

# NO. PINS PER ROW

-RA

STYLE

PLATING OPTION



BODY HEIGHT

-RA

OTHER OPTION

04, 05, 06, 07, 08, 10, 12, 13, 14, 15, 17, 20, 22, 25 (Standard sizes)

Specify LEAD **STYLE** from chart

**-F** = Gold flash on post, Matte Tin on tail

-L= 10 µ" (0.25 µm) Gold on post, Matte Tin on tail

> -T= Matte Tin

-"XXX" = Body Height

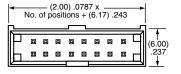
-"XX" = Polarized Position

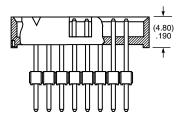
### ALSO AVAILABLE MOQ Required

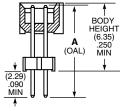
Other sizes Other platings

For added mechanical stability, Samtec recommends mechanical board spacers be used in applications with gold or selective gold plated connectors. Contact ipg@samtec.com for more information.

This Series is non-standard, non-returnable.







LEAD STYLE	A (OAL)	MAX BODY HEIGHT
-75	(9.58) 0.377	(7.42) 0.292
-62	(10.08) 0.397	(7.92) 0.312
-65	(10.49) 0.413	(8.33) 0.328
-73	(12.09) 0.476	(9.93) 0.391
-63	(14.10) 0.555	(11.94) 0.470
-66	(15.09) 0.594	(12.93) 0.509
-69	(15.60) 0.614	(13.44) 0.529
-74	(17.09) 0.673	(14.94) 0.588
-70	(17.60) 0.693	(15.44) 0.608
<b>-</b> 71	(21.08) 0.830	(18.92) 0.745
-72	(21.62) 0.851	(19.46) 0.766

## **Mouser Electronics**

**Authorized Distributor** 

Click to View Pricing, Inventory, Delivery & Lifecycle Information:

Samtec:

ZSTMM-120-75-L-D-270