# **ONE-PIECE INTERFACES**



(2.54 mm) .100" PITCH • SIB/SIR1 SERIES

SIB

### **SPECIFICATIONS**

Insulator Material:

Black Liquid Crystal Polymer Contact Material: Phosphor Bronze Plating:

Au or Šn over 50 μ" (1.27 μm) Ni **Current Rating:** 2.6 A per pin (1 pin powered)

Operating Temp Range: -55 °C to +125 °C



NO. OF **POSITIONS** 

02 thru 30

(Per Row)

**PLATING OPTION** 

Gold flash

on contact, Matte Tin on tail

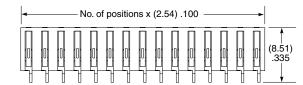
OPTION

-LC = Locking Clip (Manual placement required)

#### **PROCESSING**

Lead-Free Solderable:

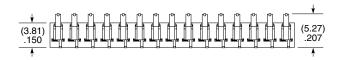
**SMT Lead Coplanarity:** (0.10 mm) .004" max (02-19) (0.15 mm) .005" max (20-30)\* \*(.004" stencil solution may be available; contact IPG@samtec.com)



### Notes:

The SIB Series is intended for vertical mating only.

Some lengths, styles and options are non-standard, non-returnable.





#### **SPECIFICATIONS**

Insulator Material: Black LCP

Contact Material: Phosphor Bronze
Weld Tab:

Phosphor Bronze

Plating: Au or Sn over 50 μ" (1.27 μm) Ni

**Current Rating:** 2.8 A per pin (1 pin powered)



Lead-Free Solderable:

SMT Lead Coplanarity: (0.10 mm) .004" max



-03, -05, -10, -15 (Per Row)

## PLATING OPTION

= 10 μ" (0.25 μm) Gold on contact,

-S = 30  $\mu$ " (0.76  $\mu$ m) Gold on contact, Matte Tin on tail

Matte Tin on tail

### = Alignment Pin -K

OPTION

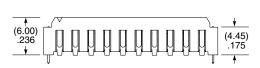
= (4.00 mm) .157" DIA Polyimide Film Pick & Place Pad

### -TR

= Tape & Reel

## -FR = Full Reel Tape & Reel

(must order max. quantity per reel; contact Samtec for quantity breaks)



No. of positions x (2.54) .100 + (2.54) .100

#### Note:

Some lengths, styles and options are non-standard, non-returnable.

(5.08) .200

## **Mouser Electronics**

**Authorized Distributor** 

Click to View Pricing, Inventory, Delivery & Lifecycle Information:

Samtec:

SIR1-15-L-S-K-TR