

**RUGGED TIGER EYE™ SYSTEMS** 

(1.27 mm) .050" PITCH













- Screw down, locking clip, friction latching and weld tab ruggedizing options
- · Shrouded, polarized and keyed
- Surface mount or through-hole tails
- High-density, four row design (FOLC/MOLC Series)
- Discrete wire assemblies available in single or double row, 28 and 30 AWG PVC or Teflon® wire; contact asp@samtec.com for custom solutions
- Cable components (ISDF/CC03) and tooling available

Dupont™ Teflon® is a registered trademark of the E.I. du Pont de Nemours and Company or its affiliates.







Locking for increased unmating force (SFML/TFML)

#### **KEY SPECIFICATIONS (TFM/SFM)**

PITCH	STACK HEIGHTS	INSULATOR MATERIAL	CONTACT MATERIAL	PLATING	OPERATING TEMP RANGE	CURRENT RATING	VOLTAGE RATING	MAX CYCLES
1.27 mm	6 to 12 mm	Black LCP	BeCu (SFM) Phosphor Bronze (TFM)	Au or Sn over 50 μ" (1.27 μm) Ni	-55 °C to +125 °C	3.2 A per pin (2 pins powered)	250 VAC	10,000 with 30 µ" (0.76 µm) Au (Call Samtec for E.L.P.™ plating option)







#### (1.27 mm) .050" PITCH • SMT/THROUGH-HOLE SOCKET



## NO. PINS PER ROW

# 03, 04, 06, 08 (SFM only)

05, 07, 10, 15, 20, 25, 30, 35, 40, 45, 50 (Standard sizes)

#### **LEAD STYLE**

(Surface Mount) (Through-hole)

-02= Tiger Eye Contact (BeCu)

= Tiger Eye<sup>™</sup> Contact (BeCu) -L1, -L3 = Low Insertion Force **-L2** = Low Insertion Force Tiger Eye™ Tiger Eye

-T2 = Tiger Eye™ LITE Contact (Phosphor Bronze)

Contact (BeCu)

\_T1 = Tiger Eye™ LITE Contact (Phosphor Bronze)

Contact (BeCu)

-01, -03

#### PLATING OPTION

**-L** = 10 μ" (0.25 μm) Gold on contact, Matte (Call Samtec plating option)

#### **ROW** OPTION

-S = Single Row (SFM only)

-D = Double Row

-SH = Single Horizontal (05 thru 30 positions only) (SFM only) (Lead style –02 only)

-DH = Double Horizontal (05 thru 30 positions only) (SFM only) (Lead style -02 only)

#### Specify only A, –LC or –DS (Not available with –DH, –SH)

-A = Alignment Pin

-LC = Locking Clip (Manual placement required)

-DS = Dual Screw Down for (1.60 mm) .062" PCB (05 thru 40 positions only) (Lead styles –01 –02 & –03 only) (Requires -D

row option) (Not available with SFML) (Mates with TFM-DS option) (Not available with -A, -LC, -K, -P, -XR)

Specify only –K or –P (Lead styles –02, –L2, –T2 only)

**OPTIONS** 

-K

= Polyimide film Pick & Place Pad (Not available with -DH, -SH)

= Plastic Pick & Place Pad (Not available

with -DH, -SH) Specify –TR or -FR last; Required for -DH & -SH.

(Lead styles –02, –L2 & –T2 only)

-TR = Tape & Reel

-FR = Full Reel Tape & Reel (must order max quantity per reel; contact Samtec for quantity breaks)

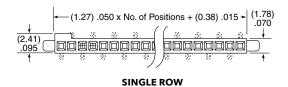
### **SFM**

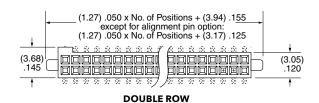
**Board Mates:** TFM

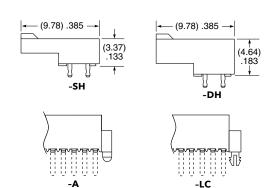
Cable Mates: TFSD, TFSS

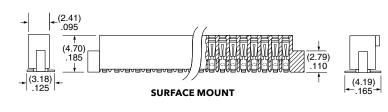
#### **SFML Board Mates:**

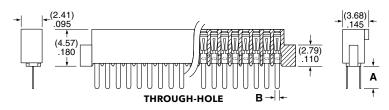












(3.68) 145		(8.50) .335
(1.78) .070	-DS	.335′

LEAD STYLE	Α	В	
-01, -L1, -T1	(3.05) .120	(0.51) .020	
-03, -L3	(1.91) .075	(0.41) .016	

Note: Some lengths, styles and options are non-standard, non-returnable.

View complete specifications at: samtec.com?SFM & samtec.com?SFML

## **Mouser Electronics**

**Authorized Distributor** 

Click to View Pricing, Inventory, Delivery & Lifecycle Information:

Samtec:

SFML-107-01-F-D