
# **MICRO LOW-PROFILE** TERMINAL STRIPS

(1.27 mm) .050" PITCH • FTS SERIES



**FTS Board Mates:** 

CLP, FLE

**Cable Mates:** 

**FFSD** 

#### **SPECIFICATIONS**

Insulator Material: Black Liquid Crystal Polymer **Terminal Material:** Phosphor Bronze
Operating Temp Range: 5 °C to +125 °C Plating: Sn or Au over 50 μ" (1.27 μm) Ni **Current Rating:** 3.4 A per pin (2 pins powered)

### **PROCESSING**

Lead-Free Solderable: SMT Lead Coplanarity: .004" (0.10 mm) max

### **ALSO AVAILABLE**

Alignment pin (MOQ Required)

# **OPTIONS** -TR OPTION SA OPTION -S OPTION -P OPTION

Note: Some lengths, styles and options are non-standard, non-returnable.

### NO. PINS **PER ROW**

02 thru 50 (except –S & –SA option = 05 thru 46)

-01 (3.05 mm) .120" Post (Mates with FFSD)

-02 = (1.91 mm) .075" Post (Mates with FLE)

-03 = (1.65 mm).065"Post (Mates with CLP)

> -04 = (3.81 mm) .150" Post

#### LEAD **PLATING STYE** OPTION

-F Gold flash on post, Matte Tin on tail

-L = 10 μ" (0.25 μm) Gold on post, Matte Tin on tail

## -D

ROW

= Double Through-hole -DV

= Double Vertical SMT

-S = Single Through-hole

-SV = Single Vertical SMT

#### **OTHER OPTION** OPTION

(-D & -DV only)

-SA

= End Shroud with Alignment Pin (05 thru 46 positions. Style -02 & -03 only)

= End Shroud (05 thru 46 positions. Style -02 & -03 only)

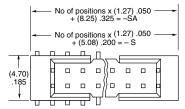
**-P** = Pick & Place Pad (04 positions min.)

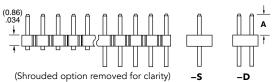
-TR = Tape & Reel (-DV only) (Required callout for positions 02 thru 04)

-FR = Full Reel Tape & Reel (must order max. quantity per reel; contact Samtec for quantity breaks) (-DV only)



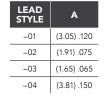


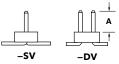


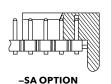


-P OPTION









## **Mouser Electronics**

**Authorized Distributor** 

Click to View Pricing, Inventory, Delivery & Lifecycle Information:

Samtec:

FTS-121-01-F-S