

QUAD ROW TERMINAL/SOCKET

(1.27 mm) .050" PITCH • FOLC/MOLC SERIES



FOLC Board Mates:

MOLC Board Mates:

SPECIFICATIONS

Insulator Material: Black Liquid Crystal Polymer Contact Material (FOLC):

Terminal Material (MOLC): **Phosphor Bronze**

Plating: Au or Sn over 50 μ" (1.27 μm) Ni **Current Rating:** 2.6 A per pin (4 pins powered) Operating Temp Range: -55 °C to +125 °C

-55 °C to +125 °C Voltage Rating: 165 VAC/230 VDC Insertion Depth (FOLC): (3.30 mm) .130" to (4.06 mm) .160"

Normal Force (FOLC): Standard = 70 grams (0.69 N) avg. LIF = 40 grams

(0.39 N) avg. Max Cycles (FOLC):

PROCESSING

Lead-Free Solderable:

SMT Lead Coplanarity (MOLC): (0.10 mm) .004" max (20-25) (0.15 mm) .006" max (30-50)* *(.004" stencil solution may be available; contact IPG@samtec.com)

APPLICATIONS



LEAD S	MATED	
MOLC	FOLC	HEIGHT*
-01	-01	(5.97) .235
-11		(7.75) .305
-31		(11.43) .450

^{*}Processing conditions will affect mated height.

Some lengths, styles and options are non-standard, non-returnable.



(5.59)

NO. PINS PER ROW

20, 25, 30, **35, 40, 45, 50** (Standard sizes) **LEAD STYLE**

-01 & -04= Through-hole

-M1 & -M2 = Mixed Technology

-L1 & -L4 = Low Insertion Force Through-hole

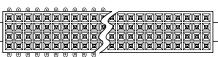
= 10 μ" (0.25 μm) Gold on contact,

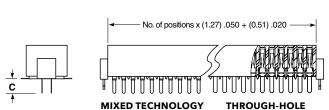
Matte Tin on tail



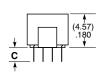
OPTION

-LC = Locking Clip (Manual placement required)









View complete specifications at: samtec.com?FOLC





NO. PINS PER ROW

20, 25, 30, 35, 40, 45, 50

(Standard sizes)

LEAD STYLE

-'X'1

= Through-hole

(Specify from chart)

-02

= Surface Mount

-M1

= Mixed Technology

(8.13) .320

OPTION

= 10 μ" (0.25 μm) Gold on post, Matte Tin on tail

PLATING

OPTION

-LC = Locking Clip (Manual placement required)

-P = Pick & Place Pad (-02 only)

-TR Tape & Reel

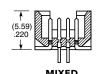
(-02 only) **-FR** = Full Reel

Tape & Reel (must order max. quantity per reel; contact Samtec for quantity breaks) (-02 only)

	(((F FO)
١))	(5.59) .220
_	<u> </u>	.
	H H	

No. of positions x (1.27) .050 + (2.54) .100 -

 — No. of positions x (1.27) .050 + (0.76) .030 →



TECHNOLOGY

THROUGH-HOLE

	₩		
100	٠n.	,	

SURFACE

MOUNT

	LI ST
LC OPTION	_

LEAD STYLE	A	В
-01	(5.59) .220	(3.38) .133
-11	(7.34) .289	(2 (() 111
-31	(11.05) .435	(3.66) .144

View complete specifications at: samtec.com?MOLC

Mouser Electronics

Authorized Distributor

Click to View Pricing, Inventory, Delivery & Lifecycle Information:

Samtec:

FOLC-125-02-S-Q-LC-K-TR