
### **HSE, HSZ Series**

**Vishay Draloric** 

RoHS

COMPLIANT

### **Ceramic Singlelayer DC Disc Capacitors**, 500 V<sub>DC</sub> General Purpose



www.vishay.com

QUICK REFERENCE DATA				
DESCRIPTION	VALUE			
Ceramic Class	2			
Ceramic Dielectric	Y5T, Y5U			
Voltage (V <sub>DC</sub> )	500			
Min. Capacitance (pF)	10			
Max. Capacitance (pF)	10 000			
Mounting	Radial			

#### MARKING

Marking indicates, capacitance, tolerance code, and rated voltage.

#### **OPERATING TEMPERATURE RANGE**

-40 °C to +85 °C

#### **TEMPERATURE CHARACTERISTICS**

Y5T. Y5U

#### SECTIONAL SPECIFICATIONS

Climatic category (according to EN 60068-1): 40/085/21

### **FEATURES**

- High capacitance in small sizes
- Low losses
- Wide range of different lead styles
- · Material categorization: for definitions of compliance please see www.vishay.com/doc?99912

- **APPLICATIONS**
- Bypassing
- Resonant circuits
- Coupling

#### DESIGN

The capacitors consist of a ceramic disc which is silver plated on both sides. Connection leads are made of tinned copper having diameters of 0.6 mm.

The capacitors may be supplied with straight or kinked leads having a lead spacing of 5.0 mm or 7.5 mm.

Coating is made of blue colored flame retardant epoxy resin in accordance with UL 94 V-0.

#### **CAPACITANCE RANGE**

10 pF to 10 nF

#### **RATED VOLTAGE**

500 V<sub>DC</sub>

#### **DIELECTRIC STRENGTH**

1250 V<sub>DC</sub>, 2 s Component test

#### INSULATION RESISTANCE AT 500 VDC

 $\geq$  5000 M $\Omega$  (60 s)

#### TOLERANCE ON CAPACITANCE

± 10 %, ± 20 %, - 20 % / + 50 %

#### **DISSIPATION FACTOR**

C < 100 pF: max. 3.0 % (1 MHz) C ≥ 100 pF: max. 3.0 % (1 kHz)

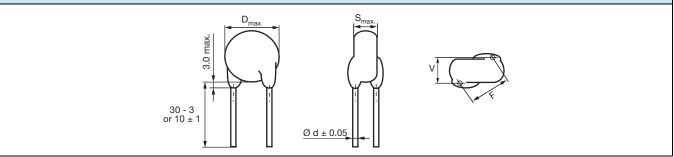


### **HSE, HSZ Series**

Vishay Draloric

#### **DIMENSIONS** in millimeters

Revision: 19-Sep-14



ORDERING INFORMATION							
CAPACITANCE (pF)	TOLERANCE (%)	BODY DIAMETER D <sub>max.</sub> (mm)	BODY THICKNESS S <sub>max.</sub> (mm)	LEAD SPACING <sup>(1)</sup> F (mm) ± 1 mm	LEAD DIAMETER <sup>(1)</sup> d (mm) ± 0.05 mm	WIDTH <sup>(1)</sup> V (mm) ± 0.5 mm	ORDERING CODE MISSING DIGITS SEE ORDERING CODE BELOW
Y5T (2D3)	•	•	•	•	•		
10			3.0			1.6	HSZ100#AQ###KR
12							HSZ120#AQ###KR
15						1.5	HSZ150#AQ###KR
18						1.3	HSZ180#AQ###KR
22						1.1	HSZ220#AQ###KR
27						1.3	HSZ270#AQ###KR
33						1.4	HSZ330#AQ###KR
39							HSZ390#AQ###KR
47						1.2	HSZ470#AQ###KR
56							HSZ560#AQ###KR
68		6.0				1.4	HSZ680#AQ###KR
82					0.6		HSZ820#AQ###KR
100				5.0			HSZ101#AQ###KR
120						1.1	HSZ121#AQ###KR
150							HSZ151#AQ###KR
180						1.6	HSZ181#AQ###KR
220	± 10, ± 20						HSZ221#AQ###KR
270					1.3	HSZ271#AQ###KR	
330						HSZ331#AQ###KR	
390						1.2	HSZ391#AQ###KR
470							HSZ471#AQ###KR
560							HSZ561#AQ###KR
680		7.0					HSZ681#AQ###KR
820		7.0				1.1	HSZ821#AQ###KR
1000							HSZ102#AQ###KR
1200		8.0				1.2	HSZ122#AQ###KR
1500						1.1	HSZ152#AQ###KR
1800						1.2	HSZ182#AQ###KR
2200		9.0		7.5			HSZ222#AQ###KR
2700		11.0					HSZ272#AQ###KR
3300		11.0					HSZ332#AQ###KR
3900	1	45.0					HSZ392#AQ###KR
4700	1	15.0				1.1	HSZ472#AQ###KR

2 For technical questions, contact: <u>slcap@vishay.com</u>

THIS DOCUMENT IS SUBJECT TO CHANGE WITHOUT NOTICE. THE PRODUCTS DESCRIBED HEREIN AND THIS DOCUMENT ARE SUBJECT TO SPECIFIC DISCLAIMERS, SET FORTH AT www.vishay.com/doc?91000



# HSE, HSZ Series

### Vishay Draloric

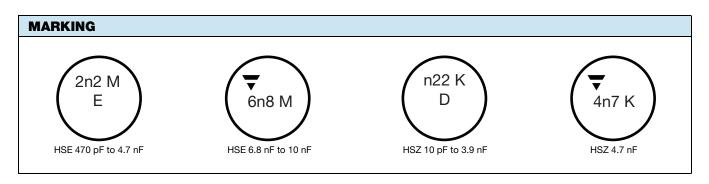
ORDERING INFORMATION							
		BODY	BODY	LEAD	LEAD		ORDERING CODE
CAPACITANCE (pF)			THICKNESS S <sub>max.</sub> (mm)	SPACING <sup>(1)</sup> F (mm) ± 1 mm	DIAMETER <sup>(1)</sup> d (mm) ± 0.05 mm	V (mm) ± 0.5 mm	MISSING DIGITS SEE ORDERING CODE BELOW
Y5U (2E3)							
470	- 20 / + 50 <sup>(2)</sup>				0.6	1.1	HSE471#AQ###KR
680		6.0	4.0 5.0	5.0		1.2	HSE681#AQ###KR
1000						1.4	HSE102#AQ###KR
1500		7.0				1.2	HSE152#AQ###KR
2200		7.0					HSE222#AQ###KR
3300		11.0	4.0			1.1	HSE332#AQ###KR
4700							HSE472#AQ###KR
6800		13.0		7.5			HSE682#AQ###KR
8200		15.0			1.4	HSE822#AQ###KR	
10 000						1.2	HSE103#AQ###KR

#### Notes

<sup>(1)</sup> Standard lead configuration, other lead spacing and diameter available on request

(2) ± 20 % available on request

ORDERING CODE							
#	7 <sup>th</sup> digit	Capacitance tolerance		$\pm$ 10 % = K, $\pm$ 20 % = M, - 20 % / + 50 % = S			
###	10 <sup>th</sup> to 12 <sup>th</sup> digit	Lead configuration		see "General Information"			
Example	HSE	103	S	AQ	CRY	К	R
	Series	Capacitance value	Tolerance code	Voltage code	Lead configuration	Internal code	RoHS compliant



RELATED DOCUMENTS	
General Information	www.vishay.com/doc?22001

3



Vishay

### Disclaimer

ALL PRODUCT, PRODUCT SPECIFICATIONS AND DATA ARE SUBJECT TO CHANGE WITHOUT NOTICE TO IMPROVE RELIABILITY, FUNCTION OR DESIGN OR OTHERWISE.

Vishay Intertechnology, Inc., its affiliates, agents, and employees, and all persons acting on its or their behalf (collectively, "Vishay"), disclaim any and all liability for any errors, inaccuracies or incompleteness contained in any datasheet or in any other disclosure relating to any product.

Vishay makes no warranty, representation or guarantee regarding the suitability of the products for any particular purpose or the continuing production of any product. To the maximum extent permitted by applicable law, Vishay disclaims (i) any and all liability arising out of the application or use of any product, (ii) any and all liability, including without limitation special, consequential or incidental damages, and (iii) any and all implied warranties, including warranties of fitness for particular purpose, non-infringement and merchantability.

Statements regarding the suitability of products for certain types of applications are based on Vishay's knowledge of typical requirements that are often placed on Vishay products in generic applications. Such statements are not binding statements about the suitability of products for a particular application. It is the customer's responsibility to validate that a particular product with the properties described in the product specification is suitable for use in a particular application. Parameters provided in datasheets and/or specifications may vary in different applications and performance may vary over time. All operating parameters, including typical parameters, must be validated for each customer application by the customer's technical experts. Product specifications do not expand or otherwise modify Vishay's terms and conditions of purchase, including but not limited to the warranty expressed therein.

Except as expressly indicated in writing, Vishay products are not designed for use in medical, life-saving, or life-sustaining applications or for any other application in which the failure of the Vishay product could result in personal injury or death. Customers using or selling Vishay products not expressly indicated for use in such applications do so at their own risk. Please contact authorized Vishay personnel to obtain written terms and conditions regarding products designed for such applications.

No license, express or implied, by estoppel or otherwise, to any intellectual property rights is granted by this document or by any conduct of Vishay. Product names and markings noted herein may be trademarks of their respective owners.

## **Material Category Policy**

Vishay Intertechnology, Inc. hereby certifies that all its products that are identified as RoHS-Compliant fulfill the definitions and restrictions defined under Directive 2011/65/EU of The European Parliament and of the Council of June 8, 2011 on the restriction of the use of certain hazardous substances in electrical and electronic equipment (EEE) - recast, unless otherwise specified as non-compliant.

Please note that some Vishay documentation may still make reference to RoHS Directive 2002/95/EC. We confirm that all the products identified as being compliant to Directive 2002/95/EC conform to Directive 2011/65/EU.

Vishay Intertechnology, Inc. hereby certifies that all its products that are identified as Halogen-Free follow Halogen-Free requirements as per JEDEC JS709A standards. Please note that some Vishay documentation may still make reference to the IEC 61249-2-21 definition. We confirm that all the products identified as being compliant to IEC 61249-2-21 conform to JEDEC JS709A standards.

# **Mouser Electronics**

Authorized Distributor

Click to View Pricing, Inventory, Delivery & Lifecycle Information:

Vishay: HSE682SAQCF0KR