# R10S-E1Y1-J1.0K ACTIVE

### Potter & Brumfield | Potter & Brumfield R10

TE Internal #: 7-1393769-0


Power Relays, Industrial Panel Plug-In, Monostable, DC, 10 mW Coil Power Rating DC, 1000  $\Omega$  Coil Resistance, Sensitive Version, Potter

& Brumfield R10

View on TE.com >



Relays & Contactors > Relays > Power Relays



Power Relay Type: Industrial Panel Plug-In
Coil Magnetic System: Monostable, DC

Coil Power Rating DC: 10 mW

Coil Resistance:  $1000 \Omega$ 

Coil Special Features: Sensitive Version

### **Features**

### **Product Type Features**

Power Relay Type	Industrial Panel Plug-In
Relay Connection Type	Plug-In
Electrical Characteristics	
Insulation Initial Dielectric Between Coil & Contact Class	500 – 1000 V
Insulation Initial Dielectric Between Contacts & Coil	1000 Vrms
Actuating System	DC
Insulation Initial Dielectric Between Open Contacts	500 Vrms
Coil Power Rating Class	0 – 100 mW
Insulation Initial Dielectric Between Adjacent Contacts	1000 Vrms
Insulation Initial Resistance	10000 ΜΩ
Coil Magnetic System	Monostable, DC
Coil Power Rating DC	10 mW
Coil Resistance	1000 Ω
Coil Special Features	Sensitive Version
Contact Switching Load (Min)	100mA @ 12V
Contact Voltage Rating	120 VAC
Body Features	

40 g[1.41 oz]

Product Weight



### **Contact Features**

Contact Arrangement	1 Form C (CO)
Contact Current Class	16 A
Contact Current Rating (Max)	3 A
Contact Material	Ag
Contact Number of Poles	1

### Mechanical Attachment

Product Mounting Feature Type	Mounting Studs
Product Mount Type	Socket

#### **Dimensions**

Length Class (Mechanical)	20 – 25 mm
Height Class (Mechanical)	30 – 40 mm
Width Class (Mechanical)	16 – 20 mm
Product Width	18.67 mm[.735 in]
Product Length	24.13 mm[.95 in]
Product Height	38.1 mm[1.5 in]

### **Usage Conditions**

Environmental Ambient Temperature Class	70 – 85 °C
Environmental Ambient Temperature (Max)	75 °C[167 °F]
Operating Temperature Range	-55 – 75 °C

## Packaging Features

Packaging Method	Package
------------------	---------

# **Product Compliance**

For compliance documentation, visit the product page on TE.com>

EU RoHS Directive 2011/65/EU	Compliant with Exemptions
EU ELV Directive 2000/53/EC	Compliant with Exemptions
China RoHS 2 Directive MIIT Order No 32, 2016	Restricted Materials Above Threshold
EU REACH Regulation (EC) No. 1907/2006	Current ECHA Candidate List: JAN 2024 (240) Candidate List Declared Against: JAN 2023 (233) SVHC > Threshold: Pb (3.7% in Component part) Article Safe Usage Statements:



Do not eat, drink or smoke when using this product. Wash thoroughly after handling. Recycle if possible and dispose of the article by following all applicable governmental regulations relevant to your geographic location.

Halogen Content  Low Halogen - Br, Cl, homogenous materia  Free	
---	--

Solder Process Capability

Not applicable for solder process capability


Product Compliance Disclaimer

This information is provided based on reasonable inquiry of our suppliers and represents our current actual knowledge based on the information they provided. This information is subject to change. The part numbers that TE has identified as EU RoHS compliant have a maximum concentration of 0.1% by weight in homogenous materials for lead, hexavalent chromium, mercury, PBB, PBDE, DBP, BBP, DEHP, DIBP, and 0.01% for cadmium, or qualify for an exemption to these limits as defined in the Annexes of Directive 2011/65/EU (RoHS2). Finished electrical and electronic equipment products will be CE marked as required by Directive 2011/65/EU. Components may not be CE marked. Additionally, the part numbers that TE has identified as EU ELV compliant have a maximum concentration of 0.1% by weight in homogenous materials for lead, hexavalent chromium, and mercury, and 0.01% for cadmium, or qualify for an exemption to these limits as defined in the Annexes of Directive 2000/53/EC (ELV). Regarding the REACH Regulation, the information TE provides on SVHC in articles for this part number is based on the latest European Chemicals Agency (ECHA) 'Guidance on requirements for substances in articles' posted at this URL: https://echa.europa.eu/guidance-documents/guidance-on-reach

# Compatible Parts



# Also in the Series | Potter & Brumfield R10



# **Customers Also Bought**





TE Part #213729-6 CPC RCPT ASSY,SZ 17-14,W/INSRT



TE Part #640250-6 06P SL156 HSG W/LCK RAMP NATL




TE Part #66601-2 Pin and Socket Contacts, Type III, LP



TE Part #640706-2 CONTACT .045 POST PT BRASS











#### **Documents**

**CAD Files** 

3D PDF

3D

**Customer View Model** 

ENG\_CVM\_CVM\_7-1393769-0\_99.2d\_dxf.zip

English

**Customer View Model** 

ENG\_CVM\_CVM\_7-1393769-0\_99.3d\_igs.zip

English

**Customer View Model** 

ENG\_CVM\_CVM\_7-1393769-0\_99.3d\_stp.zip

English

By downloading the CAD file I accept and agree to the **Terms and Conditions** of use

### Datasheets & Catalog Pages

R10 General Purpose Dry Circuit to 7.5 Amp Multicontact AC or DC Relay

English

**Product Specifications** 

Power Relays, Industrial Panel Plug-In, Monostable, DC, 10 mW Coil Power Rating DC, 1000  $\Omega$  Coil Resistance, Sensitive Version, Potter & Brumfield R10



### Definitions General Purpose Relays

English

Agency Approvals

**CSA Certificate** 

English

#### **Mouser Electronics**

**Authorized Distributor** 

Click to View Pricing, Inventory, Delivery & Lifecycle Information:

TE Connectivity:

7-1393769-0