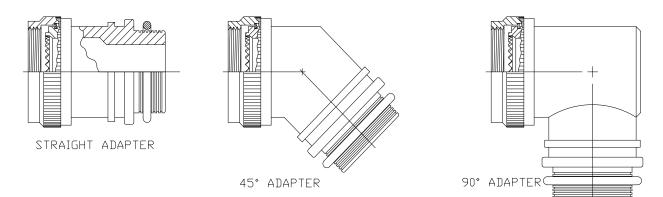
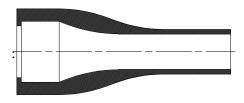
## **CUSTOMER DRAWING**

#### **KIT COMPONENTS:**

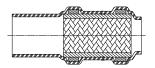
A standard kit shall contain 1 piece each: Adapter, Boot, SolderShield® Splice, Atum tubing (Kit description ends in "A" only)
1. ADAPTER (STRAIGHT, 45 OR 95 DEGREE). Refer to TXR (XX) Adapter drawings for details where (XX) = Adapter Code. Available Adapter Codes (XX): 15, 18, 21, 30, 32, 40, 41, 54, 61



2. MOLDED BOOTS. Available Sizes: 13, 23, 34, 44, 56, 67.



3. SolderShield® SPLICES. Available Sizes: 00, 04, 05, 06, 07, 08, 09, 10, 11, 12, 13, 14, 16. Use code 00 when a non-pre-braided adapter is used. (Pre-Braided Code - 0).



#### 4. SHIM TUBING. (KIT DESCRIPTIONS END WITH LETTER "A" ONLY)

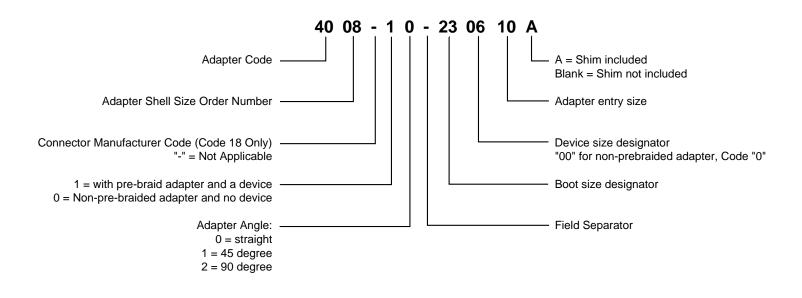


l	<b>ETE</b>	TE Conne	ectivity	TITLE: T-FIT ADAPTER AND MOLDED BOOT KITS			
Unless otherwise specified dimensions are in inches.         Raychem           [Metric dimensions are shown in brackets]         Devices				DOCUMENT NO.: T-FIT-2-12X			
TOLERANCES:	ANGLES: ± 0°30'		Corporation reserves				
0.00 ± 0.02 MM 0.0 ± 0.2 MM 0 ± 0.5 MM	ROUGHNESS IN MICRON	the right to amen time. Users shou suitability of the application.		REV: AN	rev date: Jar	REV DATE: January 18, 2018	
PREPARED BY: YNGUYEN	CAGE CODE: 06090	ECO NUMI ECO	3er: <b>)-18-000887</b>	SCALE: NTS	SIZE: A	SHEET: 1 of 2	

© 2007-2018 TE Connectivity Corp. All Rights Reserved. If this document is printed it becomes uncontrolled. Check for the latest revision.

## **CUSTOMER DRAWING**

## ADAPTER PART NUMBER KEY



Unless otherwise specified dimensions are in millimeters.

(Inches dimensions are shown in brackets)									
DOCUMENT NO.:	REV:	ECO NUMBER:	DATE:	SHEET:					
T-FIT-2-12X	AN	ECO-18-000887	18-Jan-2018	2 of 2					

If this document is printed it becomes uncontrolled. Check for the latest revision.

# **Mouser Electronics**

Authorized Distributor

Click to View Pricing, Inventory, Delivery & Lifecycle Information:

TE Connectivity: 013793-000