

Force Guided Relay SR4 D/M

- 4 pole relay with force guided contacts according to EN 50205
- **■** Compact design and space efficient

Typical applications

Emergency shut-off, press control, machine control, elevator and escalator control, safety relays



E0244-C









Approvals

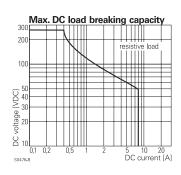
VDE Cert. No. 40005334, UL E214025, TUV 968/EL 230, CCC 2012010304537809

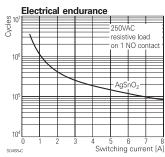
Technical data of approved types on request

Contact Data	
Contact arrangement	3 form A + 1 form B contacts
	3 NO + 1 NC
	2 form A + 2 form B contacts
	2 NO + 2 NC
Rated voltage	250VAC
Max. switching voltage	400VAC
Rated current	8A
Contact material	AgSnO ₂
Contact style	single contact, force guided
	type A according to EN 50205
Min. recommended contact load	5V/10mA
Initial contact resistance	≤100mΩ at 1A, 24VDC

≤20Ω at 10mA, 5VDC Frequency of operation, with/without load 6/150min Contact ratings, IEC60947-5-1,

on 1 form A (NO) contact AC15-3A DC13-3A Mechanical endurance 10x10⁶ operations





Coil data

5 to 110VDC Coil voltage range

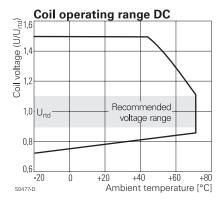
Coil versions, DC-coil

Coil	Rated	Operate	Release	Coil	Rated coil
code	voltage	voltage	voltage	resistance	power
	VDC	VDC	VDC	Ω±10%	mW
005	5	3.8	0.5	31	806
006	6	4.5	0.6	45	800
009	9	6.8	0.9	101	802
012	12	9.0	1.2	180	800

Coil data (continued)

Coil versions, DC-coil						
Coil	Rated	Operate	Release	Coil	Rated coil	
code	voltage	voltage	voltage	resistance	power	
	VDC	VDC	VDC	Ω±10%	mW	
015	15	11.3	1.5	281	801	
018	18	13.5	1.8	405	800	
021	21	16.0	2.1	551	800	
024	24	18.0	2.4	720	800	
036	36	27.0	3.6	1620	800	
040	40	30.0	4.0	2000	800	
048	48	36.0	4.8	2880	800	
060	60	45.0	6.0	4500	800	
085	85	63.8	8.5	9031	800	
110	110	83.0	11.0	15125	800	

All figures are given for coil without pre-energization, at ambient temperature +23°C.



Insulation Data	
Insulation Data	
Initial dielectric strength	
between open contacts	1500Vrms
between contact and coil	4000Vrms
between adjacent contacts	2500Vrms
Clearance/creepage	
between open contacts	microdisconnection
between contact and coil	>10/10mm
between contact and con	210/1011111
between adjacent contacts	≥3/3.5mm
bottroon contact and con	≥3/3.5mm
between adjacent contacts	≥3/3.5mm
between adjacent contacts Insulation to EN 50178, type of insu	≥3/3.5mm lation



Force Guided Relay SR4 D/M (Continued)

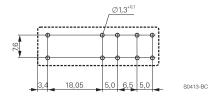
Other Data

Material compliance: EU RoHS/ELV, China RoHS, REACH, Halogen content refer to the Product Compliance Support Center at www.te.com/customersupport/rohssupportcenter

Ambient temperature	-25 to 70°C
Category of environmental P	rotection
IEC 61 810	RTIII
Weight	30g
Resistance to soldering heat	THT
IEC 60068-2-20	260°C/5s
Packaging/unit	tube/10 pcs.

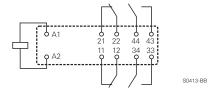
PCB layout / terminal assignment

Bottom view on solder pins

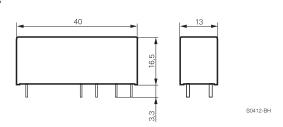


For more detailed information see product specification 2158002

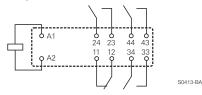
2 form A + 2 form B, 2 NO + 2 NC contacts



Dimensions



3 form A + 1 form B, 3 NO + 1 NC contacts



Product code structure

Type
SR4 Relay with force guided contacts SR4

Contact arrangement
D 2 form A + 2 form B contacts (2 NO + 2 NC)
M 3 form A + 1 form B contacts (3 NO + 1 NC)

Contact material
4 AgSnO₂

Coil
Coil code: please refer to coil versions table (e.g. 012=12VDC)

Other types on request



Force Guided Relay SR4 D/M (Continued)

Product code	Туре	Contact arrangement	Contact material	Coil	Part number
SR4D4005	4 pole	2 form A + 2 form B,	AgSnO ₂	5VDC	7-1415054-1
SR4D4006	relay with	2 NO + 2 NC		6VDC	8-1415054-1
SR4D4009	force guided contacts	contacts		9VDC	9-1415054-1
SR4D4012				12VDC	1415055-1
SR4D4018				18VDC	1-1415055-1
SR4D4021				21VDC	2-1415055-1
SR4D4024				24VDC	3-1415055-1
SR4D4036				36VDC	4-1415055-1
SR4D4040				40VDC	5-1415055-1
SR4D4048				48VDC	6-1415055-1
SR4D4060				60VDC	7-1415055-1
SR4D4085				85VDC	8-1415055-1
SR4D4110				110VDC	9-1415055-1
SR4M4005		3 form A + 1 form B,		5VDC	5-1415053-1
SR4M4006		3 NO + 1 NC		6VDC	6-1415053-1
SR4M4009		contacts		9VDC	7-1415053-1
SR4M4012				12VDC	8-1415053-1
SR4M4018				18VDC	9-1415053-1
SR4M4021				21VDC	1415054-1
SR4M4024				24VDC	4-1415053-1
SR4M4036				36VDC	1-1415054-1
SR4M4040				40VDC	2-1415054-1
SR4M4048				48VDC	3-1415054-1
SR4M4060				60VDC	4-1415054-1
SR4M4085				85VDC	5-1415054-1
SR4M4110				110VDC	6-1415054-1

Mouser Electronics

Authorized Distributor

Click to View Pricing, Inventory, Delivery & Lifecycle Information:

TE Connectivity: