

# K10 Series Miniature Relay

- 2 Form C contact arrangement
- AC and DC coils

Approvals

**Contact Data** Contact arrangement

Rated voltage

Rated current

Contact material

Ag contacts

Bounce time max.

Contact ratings

Туре

Ag

**UL 508** 

AgCdO

AgSnOlnO

Coil Data Coil voltage range

Coil

006

012

024

048

110

code

Mechanical endurance

Coil versions, DC coil

Coil insulation system according UL

Rated

voltage

VDC

6

12

24

48

110

Initial contact resistance

Frequency of operation Operate/release time max.

Min. recommended contact load

AgCdO and AgSnInO contacts

Load

10A, 30VDC

10A, 277VAC

15A, 120VAC

10A, 277VAC

15A, 30VDC

1/3HP, 120VAC

1/2HP, 250VAC

15A, 240VAC

15 FLA, 36 LRA, 120VAC

Operate

voltage

VDČ

4.5

9.0

18.0

36.0

82.5

UL E22575; CSA L15734 Technical data of approved types on request

Socket, PCB and top flange mounting options

Typical applications Industrial controls, medical, motor controls



**SP** 

### Coil Data (continued)

Coil vers	sions, AC co	il				
Coil Rated		Operate	Release	Coil	Rated coil	
code	voltage	voltage	voltage	resistance	power	
	VAC	VAC	VAC	Ω±15%	VA	
006	6	5.1	0.6	10.5	1.20	
012	12	10.2	1.2	43	1.20	
024	24	20.4	2.4	160	1.25	
048	48	40.8	4.8	668	1.25	
120	120	102.0	12.0	3900	1.35	
240	240	204.0	24.0	12000	1.50	

All figures are given for coil without preenergization, at ambient temperature +23°C, 60Hz.

## **Insulation Data**

modiation bata	
Initial dielectric strength	
between open contacts	1000Vrms
between contact and coil	1500Vrms
between adjacent contacts	1500Vrms
between coil and frame	1500Vrms
Initial surge withstand voltage	
between adjacent contacts	1000MΩ at 500VDC

#### **Other Data**

27E489

20C217

Other Butu							
Material compliance: EU RoHS/ELV, China RoHS, REACH, Halogen conten							
refer to the Product Compliance Support Center a							
www.te.com/customersupport/rohssupportcenter							
Ambient temperature	-45°C to 70°C						
Category of environmental protectio	n						
IEC 61810	RT0 - open relay						
	RTI - dust protected						
Terminal type	quick connect (QC) .187						
	PCB .120" and .160" long						
Weight	51g						
Packaging/unit	box/250 pcs., tray/50 pcs.						
Accessories							
For details see datasheet	Sockets and Accessories, K10 Relays						

1 01 0010113 300 001001		000Kets and Accessones, KTOT			
Product Code	Description				
27E895	DIN socket				
27E487	Track mount socket				
20C426	Clip for 27E895 and	27E487			
27E488	Chassis/solder socke				

Clip for 27E488 and 27E489

All figures are given for coil without preenergization, at ambient temperature +23°C.

Release

voltage

VDČ

0.6

1.2

2.4

4.8

11.0

04-2013, Rev. 0413 www.te.com © 2013 Tyco Electronics Corporation, a TE Connectivity Ltd. company

Datasheets and product specification according to IEC 61810-1 and to be used only together with the 'Definitions' section.

2 form C (CO), 2 from A (NO), 2 form B (NC), 1 form A (NO) + 1 form B (NC)

120VAC

15A

Ag, AgCdO, AgSnOlnO

100mA, 12VDC

300mA, 12VDC 100mΩ

360 ops./hour

13/10 ms

10ms

10x10<sup>6</sup> operations

6 to 110VDC 6 to 240VAC

Class B

Coil

resistance

Ω±10%

40

160

650

2600

11000

Operations

6x10<sup>3</sup>

6x10<sup>3</sup>

100x10<sup>3</sup>

100x10<sup>3</sup>

100x10<sup>3</sup>

100x10<sup>3</sup>

1x10<sup>3</sup>

1x10<sup>3</sup>

70x10<sup>3</sup>

Rated coil

power

mW

900

900

900

900

1100

Datasheets and product data is subject to the terms of the disclaimer and all chapters of the 'Definitions' section, available at http://relays.te.com/definitions

PCB socket

Datasheets, product data, 'Definitions' section, application notes and all specifications are subject to change.

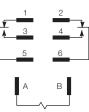
1



# K10 Series Miniature Relay (Continued)

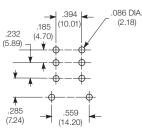
#### Terminal assignment





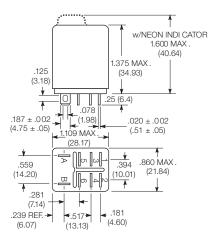
## PCB layout

Bottom view on solder pins

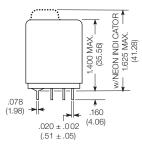


## Dimensions

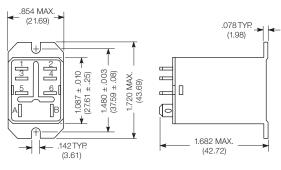
Mounting code 1 Socket mount



Mounting code 5 Printed circuit terminals



Mounting code T Flange mount



Produ	ct code structure		Турі	cal product code	K10	Ρ	-11	D	1	5	-6
Туре				]							
	K10 15A Miniature Relay, K10	) Sei	ies								
Cover											
I	P Polycarbonate (smoke color	)									
I	L Neon or LED, polycarbonate	e dus	st cover (smoke color)								
(	Option without cover (open style	) on	request								
Contac	tarrangement						_				
	7 2 form A (NO)	8	2 form B (NC)								
	11 2 form C (CO)	50	1 form A and 1 form B (NO and I	NC)							
Coil inp	out							1			
	A 50/60Hz AC	D	DC								
Mounti	ng & termination								-		
	1 Socket mount; .187" (4.75m	nm) c	uick connect/solder terminals								
4	5 Printed circuit terminals; .16	0" (4	.1mm) length.								
	<ul> <li>Mounting bracket on end of</li> </ul>	COVe	er; .187" (4.75mm) quick connect/s	solder terminals							
	Options with mounting plates or	n nari	ow side or on end cover and short	er (.120" (3.05mm	n)) PCB te	erminals	s on requ	est			
Contac	t type										
	<b>1</b> Ag (10A)	5	AgCdO (15A) P	AgSnOln (15A)							
Coil vo	Itage										
	Coil code: please refer to coil ve	rsion	s table								
-											

a TE Connectivity Ltd. company

2

Datasheets and product specification according to IEC 61810-1 and to be used only together with the 'Definitions' section.

Datasheets and product data is subject to the terms of the disclaimer and all chapters of the 'Definitions' section, available at <a href="http://relays.te.com/definitions">http://relays.te.com/definitions</a>

Datasheets, product data, 'Definitions' section, application notes and all specifications are subject to change.



# K10 Series Miniature Relay (Continued)

Product Code	Arrangement	Cont. material	Coil	Coil	Terminals	Mounting	Part number
K10P-11A15-6	2 form C, 2 CO	AgCdO	AC coil	6VAC	Quick connect (QC)	Socket	4-1393144-4
K10P-11A15-12				12VAC			3-1393144-9
K10P-11A15-24				24VAC			4-1393144-1
K10P-11AT5-24						Bracket	3-1393144-5
K10P-11A15-120				120VAC		Socket	4-1393144-0
K10P-11AT5-120						Bracket	3-1393144-3
K10P-11D15-6			DC coil	6VDC		Socket	6-1393144-0
K10P-11D15-12				12VDC			5-1393144-5
K10P-11DT5-12						Bracket	5-1393144-0
K10P-11D15-24				24VDC		Socket	5-1393144-7
K10P-11DT5-24						Bracket	5-1393144-1
K10P-11D15-48				48VDC		Socket	5-1393144-9
K10P-11D15-110				110VDC			5-1393144-4
K10P-11D55-12				12VDC	PCB	PCB	6-1393144-6
K10P-11D55-24				24VDC	]		6-1393144-8
K10P-11D55-110				110VDC			6-1393144-5

3

# **Mouser Electronics**

Authorized Distributor

Click to View Pricing, Inventory, Delivery & Lifecycle Information:

TE Connectivity: K10P-11D15-110