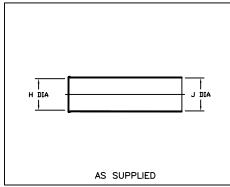
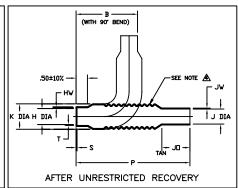
## Molded Parts Specification Control Drawing

Part Number : 202G6XX Description : Uni-Boot



- 1. All dimensions are in  $\frac{\text{inches}}{[\text{millimeters}]}$
- 2. Dimensions appearing in table are as follows:
  - a As Supplied
  - b After Unrestricted Recovery
- Coating is optional. As supplied dimensions appearing in table are for uncoated parts. When coating is added, entry diameters will be reduced by .06 max.
- Do not measure wall thickness in convoluted or transition area.





202G6XX

TABLE OF DIMENSIONS												
PART	н		J		К	P	JO	HW	JW	s	Т	В
NÜMBER	Min	Max	Min	Max	Max	±10%	±10%	Ref	Ref	Ref	Ref	Nom
	a a	b	a	ь	ь	ь	ь	ь	ь	ь	ь	ь
202G611	.56	.27	<u>.44</u>	.19	.83	<u>4.75</u>	.69	.04	.03	<u>.04</u>	.05	2.46
	[14,2]	[6,9]	[11,2]	[4,8]	[21,1]	[120,7]	[17,5]	[1,0]	[0,7]	[1,0]	[1,3]	[62,5]
202G621	1.05	<u>.46</u>	1.05	.32	1.05	<u>5.27</u>	.78	.04	.03	<u>.04</u>	.05	<u>2.67</u>
	[26,6]	[11,7]	[26,6]	[8,1]	[26,6]	[133,8]	[19,9]	[1,0]	[0,7]	[1,0]	[1,3]	[67,8]
202G632	1.30	.69	1.30	<u>.50</u>	1.29	<u>5.95</u>	.88	.04	.03	.04	.05	2.89
	[33,0]	[17,5]	[33,0]	[12,7]	[32,7]	[151,1]	[22,4]	[1,0]	[0,7]	[1,0]	[1,3]	[73,4]
202G642	1.40	.88	1.40	<u>.69</u>	1.49	6.19	1.00	.05	<u>.04</u>	.05	.05	3.08
	[35,5]	[22,3]	[35,5]	[17,5]	[37,8]	[157,2]	[25,4]	[1,3]	[1,0]	[1,3]	[1,3]	[78,2]
202G653	1.68	1.10	1.68	<u>.88</u>	1.69	6.70	1.12	.05	.04	<u>.05</u>	.06	3.26
	[42,6]	27,9]	[42,6]	[22,4]	[42,9]	[170,2]	[28,4]	[1,3]	[1,0]	[1,3]	[1,5]	82,8]



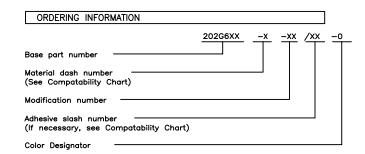
TYCO ELECTRONICS 307 CONSTITUTION DRIVE MENLO PARK, CALIFORNIA 94025

Part Number : Revision: H Date: 12/10/04 Description : Uni-Boot

## Molded Parts Specification Control Drawing

Part Number :	202G6XX
Description :	Uni-Boot

COMPATABILITY CHART								
MATERIAL DASH NO.	MATERIAL DESCRIPTION	RT SPEC	COATING SLASH NO.	COATING S NO.	COATING DESCRIPTION			
-55	Fluoropolymer	RT-1330	N/A					
-780	Modified Fluoropolymer	RT-700/780 TYPE II	N/A					
-790	Modified Fluoropolymer	RT-700/790 TYPE II	N/A					



THIS DRAWING IS SUBJECT TO CHANGE WITHOUT NOTICE; CONSULT YOUR NEAREST FIELD REPRESENTATIVE FOR CURRENT REVISION

tyco Electronics TYCO ELECTRONICS 307 CONSTITUTION DRIVE MENLO PARK, CALIFORNIA 94025

Revision: H Part Number : 202G6XX Date: 12/10/04 Description: Uni-Boot

© 2004 Tyco Electronics Corparation. All rights reserved

If this document is printed it becomes uncontrolled Check for the latest revision.

CAD FILE MP04081

## **Mouser Electronics**

**Authorized Distributor** 

Click to View Pricing, Inventory, Delivery & Lifecycle Information:

TE Connectivity: 202G642-55-0