
Product datasheet Characteristics

XUSL4E2BB051LWC





Main

Wall	
Range of product	Preventa Safety detection
Product or component type	Safety light curtain type 4
Device short name	XUSL4E
Output type	2 safety outputs OSSD solid-state PNP (integrated arc suppression)
[Sn] nominal sensing distance	317 m by cabling 08 m by cabling
Height protected	20.08 in (510 mm)
Number of beams	2
Distance between axis	19.69 in (500 mm)
Type of start	Automatic Manual
Control type	Selected by wiring

Complementary

Detection system	Transmitter-receiver system	
Response time	2.5 ms	
Kit composition	Adjustable mounting bracket(s) 1 receiver(s) 1 transmitter(s) 1 user guide with certificate of conformity on CD-ROM Silicone o-ring(s) 1 PVC cable(s)	
[EAA] effective aperture angle	+/- 2.5 ° at 3 m	
Emission	IR LED (λ = 950 nm)	
[Us] rated supply voltage	24 V DC (+/- 20 %)	
Supply	Power supply must meet requirements of IEC 61496-1 Power supply must meet requirements of IEC 60204-1	
[le] rated operational current	2 A	
Current consumption	42 mA no-load (transmitter) 83 mA no-load (receiver) 42 mA (transmitter) 900 mA with maximum load (receiver)	
Output current limits	0.4 Afor safety outputs OSSD	
Output voltage	24 V	
Output circuit type	DC	
Voltage drop	<= 0.5 V	
Local signalling	1 multi-colour LED (transmitter) 2 dual colour LEDs (receiver)	
Electrical connection	1 male connector M12 5 pins (transmitter) 1 male connector M12 8 pins (receiver)	
Type of cable	AWG 22 unshielded cable of 32.81 ft (10 m)	
Ohmic cable resistance	55.31 mOhm	
Function available	Test Muting through external safety module XPSLCMUT1160 LED display of operating modes and faults Anti-condensation system	
Marking	CE	
Material	Tube: PMMA (polymethyl methacrylate) Sealing plug: stainless steel AISI 316L Cable: PVC (polyvinyl chloride)	
Housing colour	RAL 3000: red	



Fixing mode	By fixing brackets
Product weight	8.4 lb(US) (3.81 kg)
Offer type	Long distance
Provided equipment	Without heating system

Environment

directives	89/336/EEC - electromagnetic compatibility 2002/96/EC - WEEE directive 2002/95/EC - RoHS directive 98/37/EEC - machinery 89/655/EEC - work equipment
product certifications	CE CULus TÜV Ecolab
safety level	SIL 3 conforming to IEC 61508 Type 4 conforming to IEC 61496-1 SILCL 3 conforming to IEC 62061 Category 4 conforming to EN/ISO 13849-1 PL = e conforming to EN/ISO 13849-1
environmental characteristic	Resistance to light disturbance conforming to EN/IEC 61496-2
service life	20 yr
safety reliability data	PFHd = 6.89E-9 1/h conforming to IEC 61508
ambient air temperature for operation	-4131 °F (-2055 °C) 14131 °F
ambient air temperature for storage	-22158 °F (-3070 °C) -13158 °F
relative humidity	095 % without condensation
IP degree of protection	IP69K
shock resistance	10 gn 16 ms conforming to IEC 61496-1
vibration resistance	0.35 +/- 0.05 mm (f = 1055 Hz) conforming to IEC 61496-1

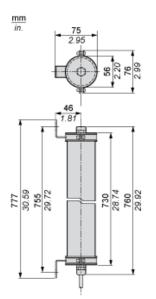
Offer Sustainability

Green Premium product	Green Premium product
Compliant - since 1425 - Schneider Electric declaration of conformity	Compliant - since 1425 - Schneider Electric declaration of conformity
Reference not containing SVHC above the threshold	Reference not containing SVHC above the threshold
Available	Available
Available	Available
WARNING: This product can expose you to chemicals including:	WARNING: This product can expose you to chemicals including:
Diisononyl phthalate (DINP), which is known to the State of California to cause cancer, and	Diisononyl phthalate (DINP), which is known to the State of California to cause cancer, and
Di-isodecyl phthalate (DIDP), which is known to the Stat of California to cause birth defects or other reproductive harm.	eDi-isodecyl phthalate (DIDP), which is known to the State of California to cause birth defects or other reproductive harm.

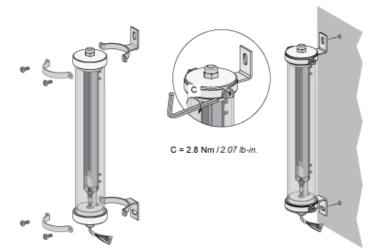
For more information go to www.p65warnings.ca.gov For more information go to www.p65warnings.ca.gov

Dimensions





Mounting and Clearance



Wiring Diagrams

Transmitter Pre-wired

Brown: +24 Vdc White: Configuration_0 Blue: 0 Vdc Green or Black: Configuration_1 Grey: Functional Earth Pink: Not connected

Receiver pre-wired

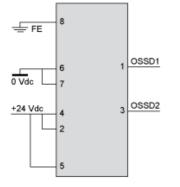
White: Output signal switching device 1 Brown: +24 Vdc Green: Output signal switching device 2 Yellow: Configuration_A Grey: K1_K2 Feedback/Restart Pink: Configuration_B Blue: 0 Vdc Yellow/Green (or Red): Functional Earth For configuration_A and configuration_B,please refer to receiver configuration and operating modes

Receiver Configurations and Operating Modes

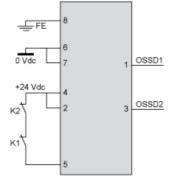


Automatic Start/Restart

Without External Device Monitoring (EDM) feedback loop

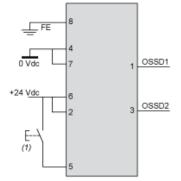


With External Device Monitoring (EDM) feedback loop



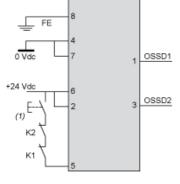
Manual Start/Restart

Without External Device Monitoring (EDM) feedback loop



(1) Restart

With External Device Monitoring (EDM) feedback loop



(1) Restart

Connecting to a Safety Interface





- 1: Click on Download & Documents
- 2: Click on Application solutions

To have all connection schematics concerning our safety module, select "download and document" and download the file "Safety light curtains association with safety interfaces"



Mouser Electronics

Authorized Distributor

Click to View Pricing, Inventory, Delivery & Lifecycle Information:

Schneider Electric: XUSL4E2BB051LWC