

Device connector, front mounting - HC-26P1N122300 - 1590276

Please be informed that the data shown in this PDF Document is generated from our Online Catalog. Please find the complete data in the user's documentation. Our General Terms of Use for Downloads are valid (http://phoenixcontact.com/download)



Device connector, front mounting, straight, Screw locking, M27, number of positions: 26, type of contact: Pin, Solder connection, Flat gasket, 4x Ø 3.2, shielded: yes



Key Commercial Data

Packing unit	24 pc
GTIN	4 046356 186520
GTIN	4046356186520

Technical data

General

Type of locking	Screw locking
Insertion/withdrawal cycles mechanical	50
Direction of rotation of contact chamber numbering	Standard
Coding	N
Contact connection method	Solder connection
Type of contacts	Pin
Number of positions	26
Contact diameter of power contacts	1 mm
Litz wire cross section of power contacts min.	0.08 mm ²
Litz wire cross section of power contacts max.	1 mm ²
Nominal current per power contact at 25°C	8 A
Pg housing screw connection	none
Mounting type	4x Ø 3.2

Ambient conditions

Ambient temperature	-20 °C 125 °C
Degree of protection	IP67

Material



Device connector, front mounting - HC-26P1N122300 - 1590276

Technical data

Material

Housing material	Turned parts: copper zinc alloy (CuZn), die-cast parts: zinc (GD-Zn)
Insulator material	PA66
Contact material	CuZn
Contact surface	Nickel-plated, gold coating
Gasket and O-ring material	NBR

Specifications according to DIN EN 61984:2001

Installation height max.	2000 m
Nominal / operating voltage of power contacts	150 V
Rated surge voltage of power contacts	1.5 kV
Overvoltage category of power contacts	Ш
Degree of pollution of power contacts	3
Overvoltage category of signal contacts	Ш
Degree of pollution of signal contacts	3

Environmental Product Compliance

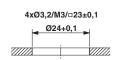
REACh SVHC	Lead 7439-92-1
China RoHS	Environmentally Friendly Use Period = 50
	For details about hazardous substances go to tab "Downloads", Category "Manufacturer's declaration"

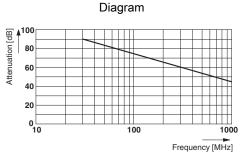
Drawings

Schematic diagram

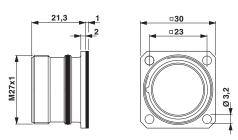


Dimensional drawing





Dimensional drawing



12/02/2018 Page 2 / 3



Device connector, front mounting - HC-26P1N122300 - 1590276

Approvals

Approvals

Approvals

EAC

Ex Approvals

Approval details

EAC

B.01742

Phoenix Contact 2018 © - all rights reserved http://www.phoenixcontact.com

EAC

PHOENIX CONTACT GmbH & Co. KG Flachsmarktstr. 8 32825 Blomberg Germany Tel. +49 5235 300 Fax +49 5235 3 41200 http://www.phoenixcontact.com

Mouser Electronics

Authorized Distributor

Click to View Pricing, Inventory, Delivery & Lifecycle Information:

Phoenix Contact: 1590276