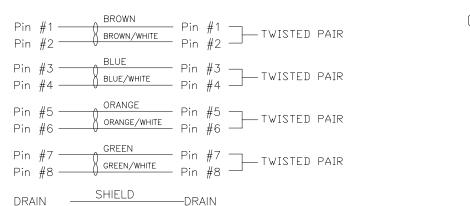


## WIRING SCHEMATIC



CCA-000-MYYR211

01 = 1 METER
02 = 2 METERS
03 = 3 METERS

\*\*SEE PAGE 3 FOR CABLE SPECIFICATIONS

# ROHS COMPLIANT

UNITS = "as indicated"

04-21-15

DO NOT SCALE FROM DRAWING



THESE DRAWINGS AND SPECIFICATIONS AR
THE PROPERTY OF NorComp AND SHALL NO
BE REPRODUCED, COPIED OR USED AS THE
BASIS FOR THE MANUFACTURE OR SALE OF
APPARATUS WITHOUT WRITTEN PERMISSION

DRAWN:	DAT
M. SIGMON	

NorComp

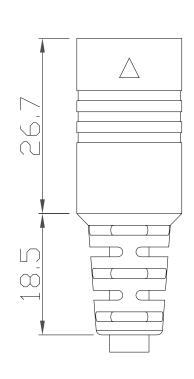
00415	OUEET	0.5
SCALE:	SHEET	OF
NTS	1	

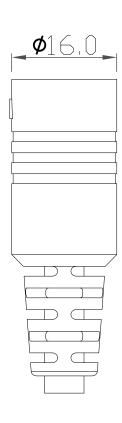
CCA-000-MYYR211

REV

5

DESCRIPTION: M12 - FEMALE TO FEMALE - 8 POSITION - CABLE ASSEMBLY





ROHS COMPLIANT

UNITS = mm

04-21-15

DO NOT SCALE FROM DRAWING



THESE DRAWINGS AND SPECIFICATIONS ARE
THE PROPERTY OF NorComp AND SHALL NOT
BE REPRODUCED, COPIED OR USED AS THE
BASIS FOR THE MANUFACTURE OR SALE OF
APPARATUS WITHOUT WRITTEN PERMISSION

RAWN:	DATE:
M. SIGMON	

NorComp

SCALE:	SHEET	OF	REV	/
NTS	2	3	5	
DWG NO.	CCA-00	0-MY	YR211	

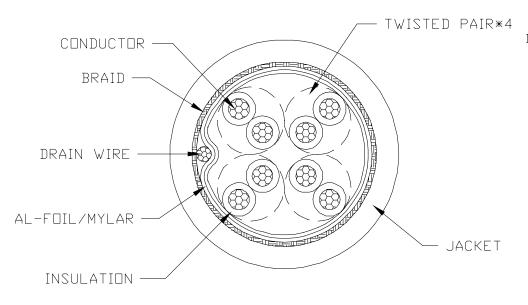
#### ELECTRICAL CHARACTERISTICS

VOLTAGE RATING: 30V TEMPERATURE RATING: 60°C

SPARK TEST: AC-2000V/0.15 sec MIN.
DIELECTRIC STRENGTH: AC-750V/1 sec MIN.

INSULATION RESISTANCE: PE: DC-500V 15000 MDHM/100M MIN. AT 20°C

CONDUCTOR RESISTANCE: 24AWG - 93.2 DHM/KM MAX. AT 20°C



4 1 3 2

### COLOR CODE

- 1. BROWN \* BROWN/WHITE
- 2. BLUE \* BLUE/WHITE
- 3. DRANGE \* DRANGE/WHITE
- 4. GREEN \* GREEN/WHITE

# ROHS COMPLIANT

DO NOT SCALE FROM DRAWING



THESE DRAWINGS AND SPECIFICATIONS ARE THE PROPERTY OF NorComp AND SHALL NOT BE REPRODUCED, COPIED OR USED AS THE BASIS FOR THE MANUFACTURE OR SALE OF APPARATUS WITHOUT WRITTEN PERMISSION.

DRAWN:	DATE:
M. SIGMON	04-21-15

NorComp

DWG NO.		) ) ) 	MYYR211	
NTS	;	3	3	5
SCALE:	SHEET	OF		REV

## **Mouser Electronics**

**Authorized Distributor** 

Click to View Pricing, Inventory, Delivery & Lifecycle Information:

### NorComp:

CCA-000-M01R211 CCA-000-M02R211 CCA-000-M03R211