



SUMMARY

Wires

Low voltage 10 Fluidic 1

Series 2P

Termination type Female solder

IP rating 50

AWG wire size 30.00 - 22.00

Cable Ø 0.00 - 0.00 mm

Status active

Matching parts CAB.015.GLA.C72G



Image is for illustrative purpose only

Download

Request a quote

Catalog

TECHNICAL DETAILS

Mechanics

Shell Style/Model CK*: Fixed receptacle with two nuts (back panel mounting)

Keying 3 keys (alpha=0, gamma=60; Plug: male contacts; Receptacle: female contacts)

Housing Material PSU (Polysulfone), gray

Weight 7.44 g

Performance

Configuration 2P.015 : 1 Fluidic, 10 Low V. Insulator L: PEEK for solder contacts

Rated Current 5 Amps

Specifications

Test voltage (kV rms) Contact-contact: 1.15

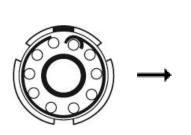
Air clearance min.: 0.9 mm Creepage distance min.: 0.9 mm

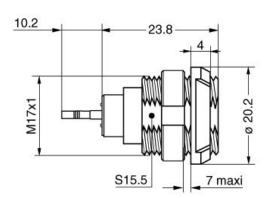
Others

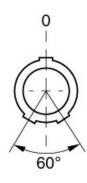
Endurance (Shell): >1000 mating cycles Temp (min / max): -50°C / +150°C

LEMO products and services are provided "as is". LEMO makes no warranties or representations with regard to LEMO product & services or use of them, express, implied or statutory, including for accuracy, completeness, or security. The user is fully responsible for his products and applications using LEMO components.

DRAWINGS







Dimensions

| | N | a |
|-----|------|------|
| mm. | 23.8 | 10.2 |
| in. | 0,94 | 0,40 |

RECOMMENDED BY LEMO

Tools

LEMO products and services are provided "as is". LEMO makes no warranties or representations with regard to LEMO product & services or use of them, express, implied or statutory, including for accuracy, completeness, or security. The user is fully responsible for his products and applications using LEMO components.

Mouser Electronics

Authorized Distributor

Click to View Pricing, Inventory, Delivery & Lifecycle Information:

LEMO: CKB.015.GLLG