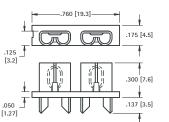
FOR .205 (5.2) × .025 (.64) STANDARD BLADE FUSES

For Littelfuse ATOF 257 series/Bussmann ATC series or equivalent

- Holds fuse securely, even after multiple insertions
- Thru hole-mount, maintains position during wave soldering
- Withstands the rigors of shock and vibration
- Holder design prevents solder wicking

VERTICAL FUSE ENTRY



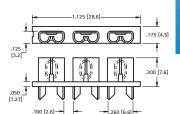
SPECIFICATIONS Contacts: .016 (.41) Brass, Tin-Nickel Plate Insulator: Nvlon, UL Rated 94V-0 UL Current Rating: 20 Amps @ 500V AC UL Temperature Rating: -58°F to +292°F

(-50°C to +145°C)

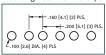
-.160 [4.1]

Mounting Detail For Two Clips

0 0 0




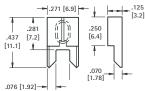
Mounting Detail For Two Clips



CAT. NO. 3522-3

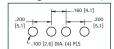


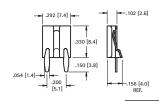




SPECIFICATIONS Contacts: .016 (.41) Brass UL Current Rating: 30 Amps @ 500 VAC

Mounting Detail For Two Clips







CAT. NO. 3573 Matte Tin Plate



CAT. NO. 3522 Tin-Nickel Plate

2 IN 1 FUSE HOLDER

For Littelfuse ATOF 257 series/Bussmann ATC series, Littelfuse Low Profile Mini 897 series or equivalents

- Low insertion force
- · Fuse holder fully insulates clips to protect fuse from shorting
- · Holder assures proper spacing and reduces assembly time
- Thru hole PC mountable, maintains position during wave soldering

UNIVERSAL CLIP

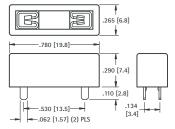
LOW INSERTION FORCE

For Littelfuse ATOF 257 series/Bussmann ATC series, Littelfuse Mini 297 or 997 series/Bussmann ATM series, Littelfuse Low Profile Mini 897 series or equivalents

- Accepts most Auto-Blade Fuses
- . Low insertion force
- Thru hole PC mountable, maintains position during wave soldering







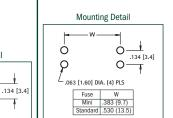
SPECIFICATIONS

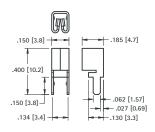
Ó

0

Contacts: .016 (.41) Brass, Tin-Nickel Plate Insulator: Nylon 4/6, UL Rated 94V-0 UL Current Rating: 30 Amps @ 500V AC UL Temperature Rating:

-58°F to +292°F (-50°C to +145°C)






CAT. NO. 3557 - Top Entry CAT. NO. 3577 - Bottom Entry



HORIZONTAL FUSE ENTRY

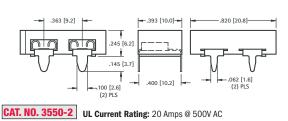


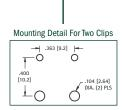
- · Designed for low height clearance applications Fuse will be inserted parallel to board
- Thru hole mount, maintains position during wave soldering
- · Fuse holder fully insulates clips to protect fuse from shorting
 - Holder assures proper spacing and reduces assembly time
- Polarized legs assure proper orientation of clips onto board

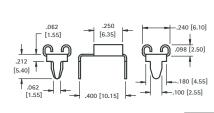
SPECIFICATIONS

Contacts: .012 (.30) Brass, Nickel Plate Insulator: Nylon, UL Rated 94V-0

UL Temperature Rating: -58°F to +292°F (-50°C to +145°C)







UL Current Rating: 30 Amps @ 500V AC CAT. NO. 3550

Tel (718) 956-8900 • Fax (718) 956-9040 (800) 221-5510 • kec@keyelco.com



www.keyelco.com 31-07 20th Road - Astoria, NY 11105-2017

Mouser Electronics

Authorized Distributor

Click to View Pricing, Inventory, Delivery & Lifecycle Information:

Keystone Electronics:

3557-2 3557-20