# **SIEMENS**

Data sheet 3UG4582-2AW31



insulation monitoring relay for non-grounded (IT) networks up to 250 V AC, 15-400 Hz and up to 300 V DC measuring range 1-100 kOhm supply voltage 24-240 V AC/DC 22.5 mm, 1 changeover contact spring-loaded terminal (push-in)

product brand name	SIRIUS		
product designation	Insulation monitoring relay with analog setting		
product type designation	3UG4		
General technical data			
product function	Insulation monitor		
type of voltage			
<ul> <li>for monitoring</li> </ul>	AC/DC		
<ul> <li>of the operating voltage for actuation</li> </ul>	AC/DC		
<ul> <li>of the control supply voltage</li> </ul>	AC/DC		
surge voltage resistance rated value	6 000 V		
protection class IP	IP20		
thermal current of the switching element with contacts maximum	4 A		
reference code according to IEC 81346-2	K		
Substance Prohibitance (Date)	05/01/2012		
Product Function			
product function			
• error memory	Yes		
<ul> <li>adjustable open/closed-circuit current principle</li> </ul>	No		
manual RESET	Yes		
Control circuit/ Control			
control supply voltage at AC			
<ul> <li>at 50 Hz rated value</li> </ul>	24 240 V		
at 60 Hz rated value	24 240 V		
control supply voltage at DC rated value	24 240 V		
operating range factor control supply voltage rated value at DC			
• initial value	0.85		
full-scale value	1.1		
operating range factor control supply voltage rated value at AC at 50 Hz			
• initial value	0.85		
full-scale value	1.1		
operating range factor control supply voltage rated value at AC at 60 Hz			
• initial value	0.85		
• full-scale value	1.1		
Measuring circuit			
measurable line frequency	15 400 Hz		
measurable voltage at AC	0 250 V		
Auxiliary circuit			

Certificates/ approvals  General Product Approval		MC	Declaration of Con-
ambient temperature duffily Operation	-20 100 0		
Ambient conditions  ambient temperature during operation	-25 +60 °C		
— at the side	0 mm		
— downwards	0 mm		
— upwards	0 mm		
— backwards	0 mm		
— forwards	0 mm		
for live parts			
— downwards	0 mm		
— at the side	0 mm		
— upwards	0 mm		
— backwards	0 mm		
— forwards	0 mm		
<ul> <li>for grounded parts</li> </ul>			
— at the side	0 mm		
— downwards	0 mm		
— upwards	0 mm		
— backwards	0 mm		
— forwards	0 mm		
with side-by-side mounting			
required spacing			
depth	100 mm		
width	22.5 mm		
height	78 mm		
fastening method	snap-on fastening on 35 mm DIN ra	ail	
mounting position	any		
nstallation/ mounting/ dimensions			
• stranded	18 16		
• solid	20 16		
section			
AWG number as coded connectable conductor cross	0.0 1.0 Hilli		
finely stranded with core end processing     finely stranded without core end processing	0.5 1.5 mm <sup>2</sup>		
finely stranded with core end processing	0.5 1.5 mm <sup>2</sup>		
• solid	0.5 1.5 mm²		
connectable conductor cross-section	, i		
for AWG cables stranded	2x (18 16)		
• for AWG cables solid	2x (20 16)		
finely stranded without core end processing	2x (0.5 1.5 mm²)		
finely stranded with core end processing	2x (0.5 1.5 mm²)		
• solid	2x (0.5 1.5 mm²)		
type of connectable conductor cross-sections	·		
type of electrical connection	spring-loaded terminals		
product component removable terminal for auxiliary and control circuit	No		
Connections/ Terminals			
operating frequency rated value	15 400 Hz		
Main circuit			
delayed switching	1		
number of CO contacts			
number of NO contacts delayed switching	0		
number of NO contacts for auxiliary contacts	0		
number of NC contacts delayed switching	0		
number of NC contacts for auxiliary contacts	0		

Confirmation



















Confirmation

#### Further information

Siemens has decided to exit the Russian market (see here).

https://press.siemens.com/global/en/pressrelease/siemens-wind-down-russian-business

#### Siemens is working on the renewal of the current EAC certificates.

Please contact your local Siemens office on the status of validity of the EAC certification if you intend to import or offer to supply these products to an EAC relevant market (other than the sanctioned EAEU member states Russia or Belarus).

### Information on the packaging

https://support.industry.siemens.com/cs/ww/en/view/109813875

Information- and Downloadcenter (Catalogs, Brochures,...)

https://www.siemens.com/ic10

Industry Mall (Online ordering system)

https://mall.industry.siemens.com/mall/en/en/Catalog/product?mlfb=3UG4582-2AW31

Cax online generator

 $\underline{\text{http://support.automation.siemens.com/WW/CAXorder/default.aspx?lang=en\&mlfb=3UG4582-2AW31}$ 

Service&Support (Manuals, Certificates, Characteristics, FAQs,...)

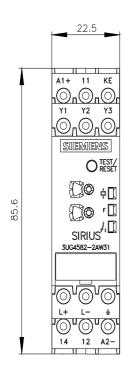
https://support.industry.siemens.com/cs/ww/en/ps/3UG4582-2AW31

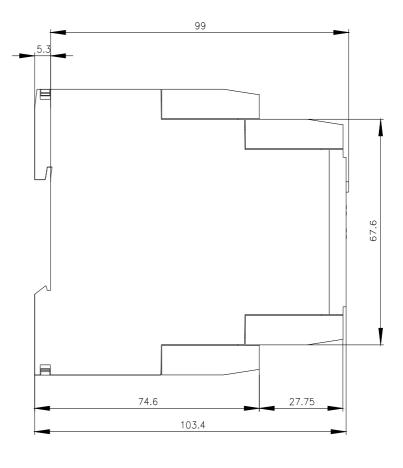
Image database (product images, 2D dimension drawings, 3D models, device circuit diagrams, EPLAN macros, ...)

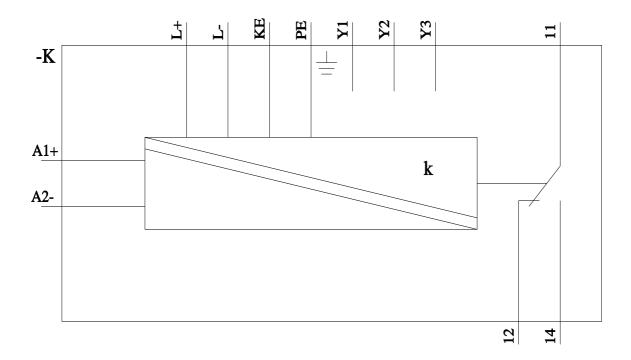
http://www.automation.siemens.com/bilddb/cax\_de.aspx?mlfb=3UG4582-2AW31&lang=en

**Characteristic: Derating** 

https://support.industry.siemens.com/cs/ww/en/ps/3UG4582-2AW31/manual







last modified: 11/24/2022 🖸

## **Mouser Electronics**

**Authorized Distributor** 

Click to View Pricing, Inventory, Delivery & Lifecycle Information:

Siemens:

3UG45822AW31