SIEMENS

Data sheet 3RT2025-1AD20



power contactor, AC-3e/AC-3, 17 A, 7.5 kW / 400 V, 3-pole, 42 V AC, 50/60 Hz, auxiliary contacts: 1 NO + 1 NC, screw terminal, size: S0

product brand name	SIRIUS
product designation	Power contactor
product type designation	3RT2
Seneral technical data	
size of contactor	S0
product extension	
• function module for communication	No
auxiliary switch	Yes
power loss [W] for rated value of the current	
• at AC in hot operating state	1.8 W
 at AC in hot operating state per pole 	0.6 W
 without load current share typical 	2 W
insulation voltage	
 of main circuit with degree of pollution 3 rated value 	690 V
• of auxiliary circuit with degree of pollution 3 rated value	690 V
surge voltage resistance	
of main circuit rated value	6 kV
 of auxiliary circuit rated value 	6 kV
maximum permissible voltage for protective separation between coil and main contacts according to EN 60947-1	400 V
shock resistance at rectangular impulse	
• at AC	7,5g / 5 ms, 4,7g / 10 ms
shock resistance with sine pulse	
• at AC	11,8g / 5 ms, 7,4g / 10 ms
mechanical service life (operating cycles)	
of contactor typical	10 000 000
 of the contactor with added electronically optimized auxiliary switch block typical 	5 000 000
 of the contactor with added auxiliary switch block typical 	10 000 000
reference code according to IEC 81346-2	Q
Substance Prohibitance (Date)	10/01/2009
mbient conditions	
installation altitude at height above sea level maximum	2 000 m
ambient temperature	
during operation	-25 +60 °C
during storage	
relative humidity minimum	-55 +80 °C
relative humidity at 55 °C according to IEC 60068-2-30	-55 +80 °C 10 %
maximum	
	10 %

number of NO contacts for main contacts	3		
operating voltage			
 at AC-3 rated value maximum 	690 V		
at AC-3e rated value maximum	690 V		
operational current			
 at AC-1 at 400 V at ambient temperature 40 °C rated 	40 A		
value			
• at AC-1			
— up to 690 V at ambient temperature 40 °C rated	40 A		
value	25.4		
 up to 690 V at ambient temperature 60 °C rated value 	35 A		
• at AC-3			
— at 400 V rated value	17 A		
— at 500 V rated value	17 A		
— at 690 V rated value	13 A		
• at AC-3e			
— at 400 V rated value	17 A		
— at 500 V rated value	17 A		
— at 690 V rated value	13 A		
at AC-4 at 400 V rated value	15.5 A		
• at AC-5a up to 690 V rated value	35.2 A		
• at AC-5a up to 690 V rated value • at AC-5b up to 400 V rated value	14.1 A		
•	14.1 A		
• at AC-6a	44.4.0		
— up to 230 V for current peak value n=20 rated value	11.4 A		
— up to 400 V for current peak value n=20 rated value	11.4 A		
— up to 500 V for current peak value n=20 rated value	11.4 A		
— up to 690 V for current peak value n=20 rated value	11.3 A		
• at AC-6a			
 up to 230 V for current peak value n=30 rated value 	7.6 A		
 up to 400 V for current peak value n=30 rated value 	7.6 A		
 up to 500 V for current peak value n=30 rated value 	7.6 A		
— up to 690 V for current peak value n=30 rated value	7.6 A		
minimum cross-section in main circuit at maximum AC-1 rated	10 mm²		
value			
operational current for approx. 200000 operating cycles at AC-4			
at 400 V rated value	7.7 A		
at 690 V rated value	7.7 A		
operational current			
at 1 current path at DC-1			
— at 24 V rated value	35 A		
— at 60 V rated value	20 A		
— at 110 V rated value	4.5 A		
— at 220 V rated value	1A		
— at 440 V rated value	0.4 A		
— at 440 V rated value — at 600 V rated value	0.25 A		
	0.25 A		
with 2 current paths in series at DC-1 at 24 V roted value.	25 A		
— at 24 V rated value	35 A		
— at 60 V rated value	35 A		
— at 110 V rated value	35 A		
— at 220 V rated value	5 A		
— at 440 V rated value	1 A		
— at 600 V rated value	0.8 A		
with 3 current paths in series at DC-1			
— at 24 V rated value	35 A		
— at 60 V rated value	35 A		
— at 110 V rated value	35 A		
— at 220 V rated value	35 A		
— at 440 V rated value	2.9 A		
— at 600 V rated value	1.4 A		
• at 1 current path at DC-3 at DC-5			

at 24 V rated value	20 A		
— at 24 V rated value	20 A		
— at 60 V rated value	5 A		
— at 220 V rated value	1 A		
— at 440 V rated value	0.09 A		
— at 600 V rated value	0.06 A		
with 2 current paths in series at DC-3 at DC-5			
— at 24 V rated value	35 A		
— at 60 V rated value	35 A		
— at 110 V rated value	15 A		
— at 220 V rated value	3 A		
— at 440 V rated value	0.27 A		
— at 600 V rated value	0.16 A		
 with 3 current paths in series at DC-3 at DC-5 			
— at 24 V rated value	35 A		
— at 60 V rated value	35 A		
— at 110 V rated value	35 A		
— at 220 V rated value	10 A		
— at 440 V rated value	0.6 A		
— at 600 V rated value	0.6 A		
operating power			
• at AC-2 at 400 V rated value	7.5 kW		
• at AC-3			
— at 230 V rated value	4 kW		
— at 400 V rated value	7.5 kW		
— at 500 V rated value	7.5 kW		
— at 690 V rated value	11 kW		
• at AC-3e			
— at 230 V rated value	4 kW		
— at 400 V rated value	7.5 kW		
— at 500 V rated value	7.5 kW		
— at 690 V rated value	11 kW		
operating power for approx. 200000 operating cycles at AC-			
4			
at 400 V rated value	3.5 kW		
at 690 V rated value	6 kW		
operating apparent power at AC-6a			
 up to 230 V for current peak value n=20 rated value 	4.5 kVA		
 up to 400 V for current peak value n=20 rated value 	7.8 kVA		
 up to 500 V for current peak value n=20 rated value 	9.9 kVA		
 up to 690 V for current peak value n=20 rated value 	13.6 kVA		
operating apparent power at AC-6a			
• up to 230 V for current peak value n=30 rated value	3 kVA		
• up to 400 V for current peak value n=30 rated value	5.2 kVA		
• up to 500 V for current peak value n=30 rated value	6.6 kVA		
• up to 690 V for current peak value n=30 rated value	9.1 kVA		
short-time withstand current in cold operating state up to			
40 °C			
 limited to 1 s switching at zero current maximum 	225 A; Use minimum cross-section acc. to AC-1 rated value		
 limited to 5 s switching at zero current maximum 	225 A; Use minimum cross-section acc. to AC-1 rated value		
 limited to 10 s switching at zero current maximum 	189 A; Use minimum cross-section acc. to AC-1 rated value		
 limited to 30 s switching at zero current maximum 	140 A; Use minimum cross-section acc. to AC-1 rated value		
limited to 60 s switching at zero current maximum	115 A; Use minimum cross-section acc. to AC-1 rated value		
no-load switching frequency			
• at AC	5 000 1/h		
operating frequency			
• at AC-1 maximum	1 000 1/h		
• at AC-2 maximum	1 000 1/h		
• at AC-3 maximum	1 000 1/h		
• at AC-3e maximum	1 000 1/h		
• at AC-4 maximum	300 1/h		
Control circuit/ Control			

type of voltage of the control supply voltage	AC
control supply voltage at AC	
• at 50 Hz rated value	42 V
at 60 Hz rated value	42 V
operating range factor control supply voltage rated value of magnet coil at AC	
• at 50 Hz	0.8 1.1
• at 60 Hz	0.85 1.1
apparent pick-up power of magnet coil at AC	
• at 50 Hz	68 VA
• at 60 Hz	67 VA
inductive power factor with closing power of the coil	
• at 50 Hz	0.72
• at 60 Hz	0.74
apparent holding power of magnet coil at AC	
• at 50 Hz	7.9 VA
• at 60 Hz	6.5 VA
inductive power factor with the holding power of the coil	
● at 50 Hz	0.25
● at 60 Hz	0.28
closing delay	
• at AC	8 40 ms
opening delay	
• at AC	4 16 ms
arcing time	10 10 ms
control version of the switch operating mechanism	Standard A1 - A2
Auxiliary circuit	
number of NC contacts for auxiliary contacts instantaneous contact	1
number of NO contacts for auxiliary contacts instantaneous contact	1
CONTRACT	
operational current at AC-12 maximum	10 A
operational current at AC-12 maximum operational current at AC-15	
operational current at AC-12 maximum operational current at AC-15 • at 230 V rated value	10 A
operational current at AC-12 maximum operational current at AC-15 • at 230 V rated value • at 400 V rated value	10 A 3 A
operational current at AC-12 maximum operational current at AC-15 • at 230 V rated value • at 400 V rated value • at 500 V rated value	10 A 3 A 2 A
operational current at AC-12 maximum operational current at AC-15 • at 230 V rated value • at 400 V rated value • at 500 V rated value • at 690 V rated value	10 A 3 A
operational current at AC-12 maximum operational current at AC-15 • at 230 V rated value • at 400 V rated value • at 500 V rated value • at 690 V rated value operational current at DC-12	10 A 3 A 2 A 1 A
operational current at AC-12 maximum operational current at AC-15 • at 230 V rated value • at 400 V rated value • at 500 V rated value • at 690 V rated value operational current at DC-12 • at 24 V rated value	10 A 3 A 2 A 1 A
operational current at AC-12 maximum operational current at AC-15 • at 230 V rated value • at 400 V rated value • at 500 V rated value • at 690 V rated value operational current at DC-12 • at 24 V rated value • at 48 V rated value	10 A 3 A 2 A 1 A
operational current at AC-12 maximum operational current at AC-15 • at 230 V rated value • at 400 V rated value • at 500 V rated value • at 690 V rated value operational current at DC-12 • at 24 V rated value • at 48 V rated value • at 60 V rated value • at 60 V rated value	10 A 3 A 2 A 1 A 10 A 6 A 6 A
operational current at AC-12 maximum operational current at AC-15 • at 230 V rated value • at 400 V rated value • at 500 V rated value • at 690 V rated value operational current at DC-12 • at 24 V rated value • at 48 V rated value • at 60 V rated value • at 110 V rated value	10 A 3 A 2 A 1 A 10 A 6 A 6 A 6 A 3 A
operational current at AC-12 maximum operational current at AC-15 • at 230 V rated value • at 400 V rated value • at 500 V rated value • at 690 V rated value operational current at DC-12 • at 24 V rated value • at 48 V rated value • at 60 V rated value • at 110 V rated value • at 125 V rated value	10 A 3 A 2 A 1 A 10 A 6 A 6 A 3 A 2 A
operational current at AC-12 maximum operational current at AC-15 • at 230 V rated value • at 400 V rated value • at 500 V rated value • at 690 V rated value operational current at DC-12 • at 24 V rated value • at 48 V rated value • at 60 V rated value • at 110 V rated value • at 125 V rated value • at 220 V rated value	10 A 3 A 2 A 1 A 10 A 6 A 6 A 3 A 2 A 1 A
operational current at AC-12 maximum operational current at AC-15 • at 230 V rated value • at 400 V rated value • at 500 V rated value • at 690 V rated value operational current at DC-12 • at 24 V rated value • at 48 V rated value • at 60 V rated value • at 110 V rated value • at 125 V rated value • at 220 V rated value • at 600 V rated value • at 600 V rated value	10 A 3 A 2 A 1 A 10 A 6 A 6 A 3 A 2 A
operational current at AC-12 maximum operational current at AC-15 • at 230 V rated value • at 400 V rated value • at 500 V rated value • at 690 V rated value operational current at DC-12 • at 24 V rated value • at 48 V rated value • at 60 V rated value • at 110 V rated value • at 125 V rated value • at 220 V rated value • at 600 V rated value	10 A 3 A 2 A 1 A 10 A 6 A 6 A 6 A 3 A 2 A 1 A 0.15 A
operational current at AC-12 maximum operational current at AC-15 • at 230 V rated value • at 400 V rated value • at 500 V rated value • at 690 V rated value operational current at DC-12 • at 24 V rated value • at 48 V rated value • at 60 V rated value • at 110 V rated value • at 125 V rated value • at 220 V rated value • at 600 V rated value • at 600 V rated value • at 220 V rated value • at 220 V rated value • at 600 V rated value • at 600 V rated value	10 A 3 A 2 A 1 A 10 A 6 A 6 A 6 A 2 A 1 A 0.15 A
operational current at AC-12 maximum operational current at AC-15 • at 230 V rated value • at 400 V rated value • at 500 V rated value • at 690 V rated value operational current at DC-12 • at 24 V rated value • at 48 V rated value • at 110 V rated value • at 125 V rated value • at 220 V rated value • at 600 V rated value • at 220 V rated value • at 24 V rated value • at 25 V rated value • at 27 V rated value • at 28 V rated value • at 24 V rated value • at 24 V rated value operational current at DC-13 • at 24 V rated value • at 48 V rated value	10 A 3 A 2 A 1 A 10 A 6 A 6 A 3 A 2 A 1 A 10 A 2 A 1 A 0.15 A
operational current at AC-12 maximum operational current at AC-15 • at 230 V rated value • at 400 V rated value • at 500 V rated value • at 690 V rated value operational current at DC-12 • at 24 V rated value • at 48 V rated value • at 110 V rated value • at 125 V rated value • at 125 V rated value • at 220 V rated value • at 600 V rated value • at 24 V rated value • at 25 V rated value • at 27 V rated value • at 28 V rated value • at 48 V rated value • at 48 V rated value operational current at DC-13 • at 24 V rated value • at 48 V rated value • at 48 V rated value • at 48 V rated value	10 A 3 A 2 A 1 A 10 A 6 A 6 A 3 A 2 A 1 A 10 A 2 A 1 A 0.15 A
operational current at AC-12 maximum operational current at AC-15 • at 230 V rated value • at 400 V rated value • at 500 V rated value • at 690 V rated value operational current at DC-12 • at 24 V rated value • at 48 V rated value • at 110 V rated value • at 125 V rated value • at 125 V rated value • at 220 V rated value • at 600 V rated value operational current at DC-13 • at 24 V rated value • at 60 V rated value	10 A 3 A 2 A 1 A 10 A 6 A 6 A 3 A 2 A 1 A 0.15 A
operational current at AC-12 maximum operational current at AC-15 • at 230 V rated value • at 400 V rated value • at 500 V rated value • at 690 V rated value operational current at DC-12 • at 24 V rated value • at 60 V rated value • at 110 V rated value • at 125 V rated value • at 220 V rated value • at 600 V rated value • at 110 V rated value	10 A 3 A 2 A 1 A 10 A 6 A 6 A 3 A 2 A 1 A 0.15 A 10 A 2 A 2 A 1 A 0.9 A
operational current at AC-12 maximum operational current at AC-15 • at 230 V rated value • at 400 V rated value • at 500 V rated value • at 690 V rated value operational current at DC-12 • at 24 V rated value • at 48 V rated value • at 110 V rated value • at 125 V rated value • at 220 V rated value • at 600 V rated value • at 125 V rated value	10 A 3 A 2 A 1 A 10 A 6 A 6 A 6 A 3 A 2 A 1 A 0.15 A 10 A 2 A 2 A 1 A 0.9 A 0.3 A
operational current at AC-12 maximum operational current at AC-15 • at 230 V rated value • at 400 V rated value • at 690 V rated value operational current at DC-12 • at 24 V rated value • at 48 V rated value • at 110 V rated value • at 125 V rated value • at 220 V rated value • at 600 V rated value • at 600 V rated value • at 125 V rated value • at 220 V rated value • at 24 V rated value • at 150 V rated value • at 150 V rated value • at 150 V rated value • at 24 V rated value • at 25 V rated value • at 25 V rated value • at 26 V rated value • at 170 V rated value	10 A 3 A 2 A 1 A 10 A 6 A 6 A 3 A 2 A 1 A 10 A 2 A 1 A 0.15 A 10 A 2 A 2 A 1 A 0.9 A 0.3 A 0.1 A
operational current at AC-12 maximum operational current at AC-15 • at 230 V rated value • at 400 V rated value • at 690 V rated value operational current at DC-12 • at 24 V rated value • at 48 V rated value • at 110 V rated value • at 125 V rated value • at 220 V rated value • at 24 V rated value • at 125 V rated value • at 125 V rated value • at 125 V rated value • at 220 V rated value • at 600 V rated value • at 24 V rated value • at 24 V rated value • at 25 V rated value • at 24 V rated value • at 24 V rated value • at 25 V rated value • at 26 V rated value • at 27 V rated value • at 28 V rated value • at 60 V rated value • at 60 V rated value • at 125 V rated value	10 A 3 A 2 A 1 A 10 A 6 A 6 A 6 A 3 A 2 A 1 A 0.15 A 10 A 2 A 2 A 1 A 0.9 A 0.3 A
operational current at AC-12 maximum operational current at AC-15 • at 230 V rated value • at 400 V rated value • at 500 V rated value • at 690 V rated value operational current at DC-12 • at 24 V rated value • at 48 V rated value • at 60 V rated value • at 110 V rated value • at 125 V rated value • at 220 V rated value • at 600 V rated value • at 600 V rated value • at 600 V rated value • at 24 V rated value • at 25 V rated value • at 24 V rated value • at 25 V rated value • at 25 V rated value • at 27 V rated value • at 28 V rated value • at 29 V rated value • at 48 V rated value • at 60 V rated value • at 600 V rated value	10 A 3 A 2 A 1 A 10 A 6 A 6 A 3 A 2 A 1 A 10 A 2 A 1 A 0.15 A 10 A 2 A 2 A 1 A 0.9 A 0.3 A 0.1 A
operational current at AC-12 maximum operational current at AC-15 • at 230 V rated value • at 400 V rated value • at 500 V rated value • at 690 V rated value operational current at DC-12 • at 24 V rated value • at 80 V rated value • at 110 V rated value • at 110 V rated value • at 220 V rated value • at 600 V rated value • at 600 V rated value • at 600 V rated value • at 125 V rated value • at 125 V rated value • at 220 V rated value • at 24 V rated value • at 25 V rated value • at 25 V rated value • at 26 V rated value • at 27 V rated value • at 28 V rated value • at 100 V rated value	10 A 3 A 2 A 1 A 10 A 6 A 6 A 3 A 2 A 1 A 0.15 A 10 A 2 A 2 A 1 A 0.9 A 0.3 A 0.1 A 1 faulty switching per 100 million (17 V, 1 mA)
operational current at AC-12 maximum operational current at AC-15 • at 230 V rated value • at 400 V rated value • at 500 V rated value • at 690 V rated value operational current at DC-12 • at 24 V rated value • at 48 V rated value • at 110 V rated value • at 125 V rated value • at 220 V rated value • at 600 V rated value • at 600 V rated value • at 600 V rated value • at 24 V rated value • at 25 V rated value • at 27 V rated value • at 28 V rated value • at 600 V rated value • at 29 V rated value • at 20 V rated value • at 20 V rated value • at 60 V rated value • at 60 V rated value • at 110 V rated value • at 125 V rated value • at 125 V rated value • at 126 V rated value • at 127 V rated value • at 128 V rated value • at 129 V rated value • at 120 V rated value • at 120 V rated value • at 300 V rated value • at 480 V rated value	10 A 3 A 2 A 1 A 10 A 6 A 6 A 3 A 2 A 1 A 0.15 A 10 A 2 A 2 A 1 A 0.9 A 0.3 A 0.1 A 1 faulty switching per 100 million (17 V, 1 mA)
operational current at AC-12 maximum operational current at AC-15 • at 230 V rated value • at 400 V rated value • at 500 V rated value • at 690 V rated value operational current at DC-12 • at 24 V rated value • at 48 V rated value • at 110 V rated value • at 125 V rated value • at 220 V rated value • at 600 V rated value • at 600 V rated value • at 600 V rated value • at 24 V rated value • at 25 V rated value • at 25 V rated value • at 600 V rated value • at 110 V rated value • at 125 V rated value • at 125 V rated value • at 126 V rated value • at 127 V rated value • at 128 V rated value • at 129 V rated value • at 120 V rated value	10 A 3 A 2 A 1 A 10 A 6 A 6 A 3 A 2 A 1 A 0.15 A 10 A 2 A 2 A 1 A 0.9 A 0.3 A 0.1 A 1 faulty switching per 100 million (17 V, 1 mA)
operational current at AC-15 • at 230 V rated value • at 400 V rated value • at 500 V rated value • at 690 V rated value • at 48 V rated value • at 10 V rated value • at 60 V rated value • at 60 V rated value • at 110 V rated value • at 125 V rated value • at 220 V rated value • at 600 V rated value • at 600 V rated value • at 600 V rated value • at 125 V rated value • at 125 V rated value • at 600 V rated value • at 600 V rated value • at 600 V rated value • at 110 V rated value • at 220 V rated value • at 24 V rated value • at 25 V rated value • at 600 V rated value • at 600 V rated value • at 110 V rated value • at 125 V rated value • at 125 V rated value • at 126 V rated value • at 127 V rated value • at 100 V rated value • at 600 V rated value • at 600 V rated value • at 600 V rated value • at 480 V rated value • at 480 V rated value • at 600 V rated value	10 A 3 A 2 A 1 A 10 A 6 A 6 A 3 A 2 A 1 A 0.15 A 10 A 2 A 2 A 1 A 0.9 A 0.3 A 0.1 A 1 faulty switching per 100 million (17 V, 1 mA)
operational current at AC-12 maximum operational current at AC-15 • at 230 V rated value • at 400 V rated value • at 500 V rated value • at 690 V rated value operational current at DC-12 • at 24 V rated value • at 48 V rated value • at 110 V rated value • at 125 V rated value • at 220 V rated value • at 600 V rated value • at 600 V rated value • at 600 V rated value • at 24 V rated value • at 25 V rated value • at 25 V rated value • at 600 V rated value • at 110 V rated value • at 125 V rated value • at 125 V rated value • at 126 V rated value • at 127 V rated value • at 128 V rated value • at 129 V rated value • at 120 V rated value	10 A 3 A 2 A 1 A 10 A 6 A 6 A 3 A 2 A 1 A 0.15 A 10 A 2 A 2 A 1 A 0.9 A 0.3 A 0.1 A 1 faulty switching per 100 million (17 V, 1 mA)

3 hp	
3 hp	
5 hp	
10 hp	
15 hp	
A600 / P600	
gG: 63A (690V,100kA), aM: 32A (690V,100kA), BS88: 63A (415V,80kA)	
gG: 25A (690V,100kA), aM: 20A (690V,100kA), BS88: 25A (415V,80kA)	
gG: 10 A (500 V, 1 kA)	
+/-180° rotation possible on vertical mounting surface; can be tilted forward and backward by +/- 22.5° on vertical mounting surface	
screw and snap-on mounting onto 35 mm DIN rail according to DIN EN 60715	
Yes	
85 mm	
45 mm	
97 mm	
10 mm	
10 mm	
10 mm	
0 mm	
10 mm	
10 mm	
6 mm	
10 mm	
10 mm	
10 mm	
10 mm	
6 mm	
screw-type terminals	
2x (1 2.5 mm²), 2x (2.5 10 mm²)	
2x (1 2.5 mm²), 2x (2.5 10 mm²)	
2x (1 2.5 mm²), 2x (2.5 6 mm²), 1x 10 mm²	
1 10 mm²	
1 10 111111	
1 10 mm²	
1 10 mm²	
1 10 mm²	
1 10 mm² 1 10 mm²	
1 10 mm ² 1 10 mm ² 0.5 2.5 mm ²	
1 10 mm ² 1 10 mm ² 0.5 2.5 mm ²	
1 10 mm ² 1 10 mm ² 0.5 2.5 mm ²	
1 10 mm ² 1 10 mm ² 0.5 2.5 mm ² 0.5 2.5 mm ²	
1 10 mm ² 1 10 mm ² 0.5 2.5 mm ² 0.5 2.5 mm ² 2x (0.5 1.5 mm ²), 2x (0.75 2.5 mm ²)	

• for main contacts	16 8
 for auxiliary contacts 	20 14
Safety related data	
product function	
 mirror contact according to IEC 60947-4-1 	Yes
suitability for use safety-related switching OFF	Yes
B10 value with high demand rate according to SN 31920	450 000
proportion of dangerous failures	
 with low demand rate according to SN 31920 	40 %
 with high demand rate according to SN 31920 	73 %
failure rate [FIT] with low demand rate according to SN 31920	100 FIT
T1 value for proof test interval or service life according to IEC 61508	20 a
protection class IP on the front according to IEC 60529	IP20
touch protection on the front according to IEC 60529	finger-safe, for vertical contact from the front
Certificates/ approvals	

General Product Approval





Confirmation



<u>KC</u>



EMC	Functional Safety/Safety of Ma- chinery	Declaration of Conformity	Test Certificates
-----	---	---------------------------	-------------------



Type Examination Certificate





Special Test Certificate

Type Test Certificates/Test Report

Marine / Shipping













other Railway **Environment**

Confirmation



Vibration and Shock

Environmental Confirmations

Further information

Siemens has decided to exit the Russian market (see here).

https://press.siemens.com/qlobal/en/pressrelease/siemens-wind-down-russian-business

Siemens is working on the renewal of the current EAC certificates.

Please contact your local Siemens office on the status of validity of the EAC certification if you intend to import or offer to supply these products to an EAC relevant market (other than the sanctioned EAEU member states Russia or Belarus).

Information on the packaging

https://support.industry.siemens.com/cs/ww/en/view/109813875

Information- and Downloadcenter (Catalogs, Brochures,...)

https://www.siemens.com/ic10

Industry Mall (Online ordering system)

https://mall.industry.siemens.com/mall/en/en/Catalog/product?mlfb=3RT2025-1AD20

Cax online generator

http://support.automation.siemens.com/WW/CAXorder/default.aspx?lang=en&mlfb=3RT2025-1AD20

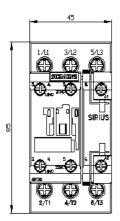
Service&Support (Manuals, Certificates, Characteristics, FAQs,...)

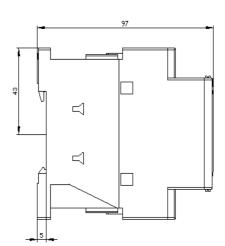
https://support.industry.siemens.com/cs/ww/en/ps/3RT2025-1AD20

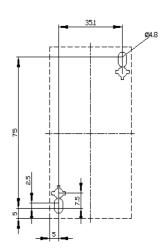
Image database (product images, 2D dimension drawings, 3D models, device circuit diagrams, EPLAN macros, ...)

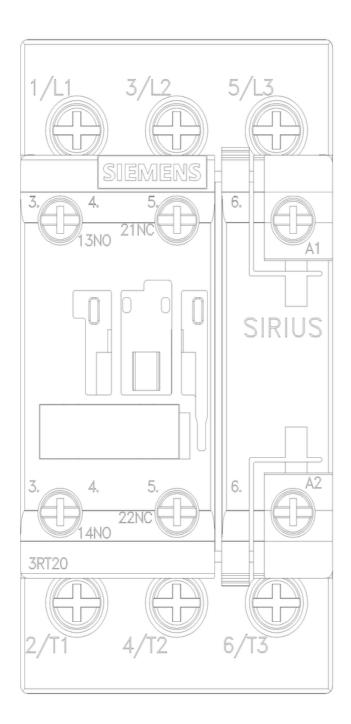
http://www.automation.siemens.com/bilddb/cax_de.aspx?mlfb=3RT2025-1AD20&lang=en

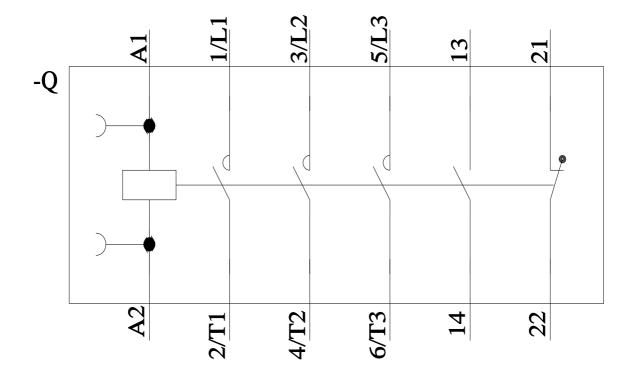
Characteristic: Tripping characteristics, I2t, Let-through current











last modified: 8/15/2023 🖸

Mouser Electronics

Authorized Distributor

Click to View Pricing, Inventory, Delivery & Lifecycle Information:

Siemens:

3RT20251AD20