SIEMENS

Data sheet


3RA2110-0AA15-1AK6



FUSELESS LOAD FEEDER DIRECT START, AC 400V, SZ. S00 0.11...0.16A,AC110/120V 50/60HZ SCREW TERMINAL FOR RAIL MOUNTING, TYPE OF ASSIGNMENT 2,IQ = 150KA (ALSO FULFILLS TYPE OF ASSIGNMENT 1) 1NO (CONTACTOR)

| product brand name | SIRIUS |
|---|-----------------------------|
| product designation | non-fused load feeders 3RA2 |
| design of the product | direct starter |
| manufacturer's article number | |
| of the supplied contactor | <u>3RT2015-1AK61</u> |
| of the supplied circuit-breakers | <u>3RV2011-0AA10</u> |
| of the supplied link module | <u>3RA1921-1DA00</u> |
| General technical data | |
| size of the circuit-breaker | S00 |
| size of load feeder | S00 |
| product extension auxiliary switch | Yes |
| insulation voltage with degree of pollution 3 at AC rated value | 690 V |
| degree of pollution | 3 |
| surge voltage resistance rated value | 6 kV |
| shock resistance according to IEC 60068-2-27 | 6g / 11 ms |
| mechanical service life (operating cycles) of contactor typical | 30 000 000 |
| type of assignment | 2 |
| Substance Prohibitance (Date) | 10/01/2009 |
| SVHC substance name | Lead - 7439-92-1 |
| Weight | 0.575 kg |
| Ambient conditions | |
| ambient temperature | |
| during operation | -20 +60 °C |
| during storage | -50 +80 °C |
| during transport | -50 +80 °C |
| Main circuit | |
| number of poles for main current circuit | 3 |
| design of the switching contact | electromechanical |
| adjustable current response value current of the current- dependent overload release | 0.11 0.16 A |
| operating voltage | |
| rated value | 690 V |
| at AC-3 rated value maximum | 690 V |
| operating frequency rated value | 50 60 Hz |
| operational current at AC-3 at 400 V rated value | 0.16 A |
| operating power at AC-3 | |
| • at 400 V rated value | 40 W |
| • at 500 V rated value | 40 W |
| • at 690 V rated value | 60 W |
| Control circuit/ Control | |

| | - |
|--|--|
| control supply voltage at AC | |
| • at 50 Hz rated value | 110 V |
| at 60 Hz rated value | 120 V |
| apparent holding power of magnet coil at AC | 4.2 VA |
| Protective and monitoring functions | |
| trip class | CLASS 10 |
| design of the overload release | thermal (bimetallic) |
| response value current of instantaneous short-circuit trip unit | 2.08 A |
| Short-circuit protection | |
| product function short circuit protection | Yes |
| design of the short-circuit trip | magnetic |
| conditional short-circuit current (lq) | |
| • at 690 V according to IEC 60947-4-1 rated value | 100 000 A |
| • at 400 V according to IEC 60947-4-1 rated value | 153 000 A |
| at 500 V according to IEC 60947-4-1 rated value | 100 000 A |
| Installation/ mounting/ dimensions | |
| mounting position | vertical |
| fastening method | screw and snap-on mounting onto 35 mm DIN rail |
| height | 167.2 mm |
| width | 45 mm |
| depth | 97.1 mm |
| required spacing | |
| for grounded parts | |
| — forwards | 0 mm |
| — backwards | 0 mm |
| — upwards | 20 mm |
| — at the side | 9 mm |
| — downwards | 10 mm |
| for live parts | 0 |
| — forwards — backwards | 0 mm 0 mm |
| — upwards | 20 mm |
| — downwards | 10 mm |
| — at the side | 9 mm |
| Connections/ Terminals | |
| type of electrical connection for main current circuit | screw-type terminals |
| type of connectable conductor cross-sections for main contacts stranded | 0.5 4 mm², 2x (0.75 2.5 mm²) |
| connectable conductor cross-section for main contacts finely stranded with core end processing | 0.5 2.5 mm² |
| Safety related data | |
| proportion of dangerous failures with high demand rate according to SN 31920 | 73 % |
| B10 value with high demand rate according to SN 31920 | 1 000 000 |
| Electrical Safety | |
| protection class IP on the front according to IEC 60529 | IP20 |
| touch protection on the front according to IEC 60529 | finger-safe, for vertical contact from the front |
| Approvals Certificates | |
| General Product Approval | For use in hazard- ous locations |
| CE Confirmation UK | |
| Test Certificates Marine / Shipp | ping |
| | |



https://mall.industry.siemens.com/mall/en/en/Catalog/product?mlfb=3RA2110-0AA15-1AK6

Cax online generator

http://support.automation.siemens.com/WW/CAXorder/default.aspx?lang=en&mlfb=3RA2110-0AA15-1AK6

Service&Support (Manuals, Certificates, Characteristics, FAQs,...)

https://support.industry.siemens.com/cs/ww/en/ps/3RA2110-0AA15-1AK6

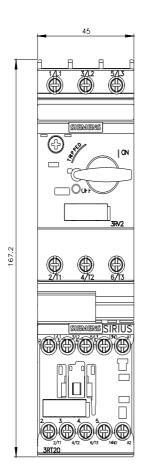
Image database (product images, 2D dimension drawings, 3D models, device circuit diagrams, EPLAN macros, ...)

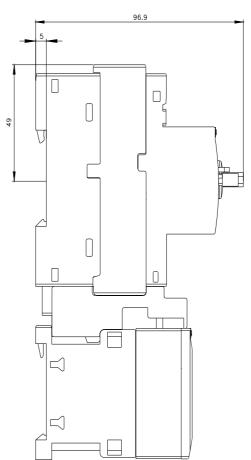
http://www.automation.siemens.com/bilddb/cax_de.aspx?mlfb=3RA2110-0AA15-1AK6&lang=en

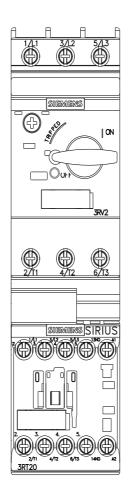
Characteristic: Tripping characteristics, I²t, Let-through current

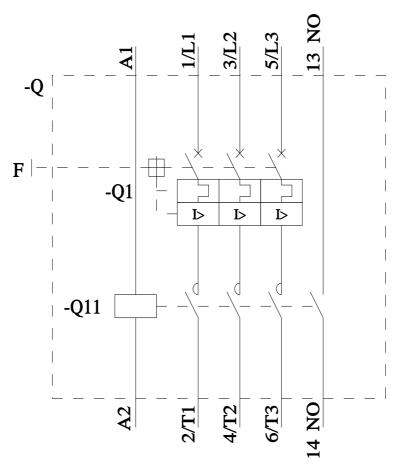
AK6/char https://support.industry.siemens.com/cs/ww/en/ps/3RA2110-0AA15-1

Further characteristics (e.g. electrical endurance, switching frequency) http://www.automation.siemens.com/bilddb/index.aspx?view=Search&mlfb=3RA2110-0AA15-1AK6&objecttype=14&gridview=view1









last modified:

3/11/2024 🖸

3/12/2025

Subject to change without notice © Copyright Siemens

Mouser Electronics

Authorized Distributor

Click to View Pricing, Inventory, Delivery & Lifecycle Information:

Siemens:

3RA21100AA151AK6