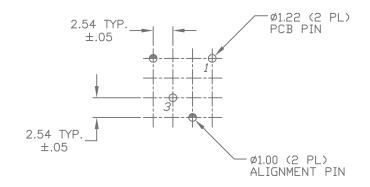
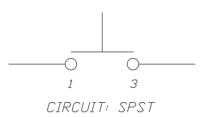


TOP VIEW -SHOW ORIENTATION OF LEGENDS IN RESPECT TO THE PCB PIN TERMINALS.



RECOMMENDED P.C.B. LAYOUT



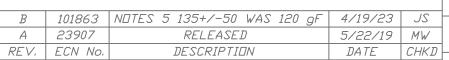
NOTES:

- 1. ALL DIMINSIONS IN MM
- 2. GENERAL TOLERANCE: X.X=±0.4

 $X.XX = \pm 0.25$

- 3. TERMINAL NO'S FOR REFERENCE ONLY.
- 4. RATING: 25mA, @50VDC
- 5. OPERATING FORCE: 135±50gF
- 6. TRAVEL TO MAKE: 0.7mm
- 7. USE E1-1 CONTACT DOME (B050001)

□BJECT ID: 000027401



THE INFORMATION CONTAINED IN THIS DOCUMENT IS PROPRIETARY TO E-SWITCH AND IS NOT TO BE COPIED OR TRANSFERRED

		\$	E*SWITCH®
TITLE	220 02E11 00DI	/ /	

320,02E11,09BLU

SCALE DATE 5/22/19 2:1

DR CJB

DWG XB0874P REV B

Mouser Electronics

Authorized Distributor

Click to View Pricing, Inventory, Delivery & Lifecycle Information:

E-Switch:

320.02E11.09BLU