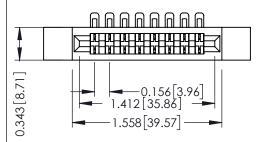
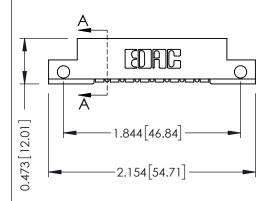
**Mounting Option** 

**Contact Detail** 

.128 (3.25) Dia. Side Mounting Holes 90 Degree Bend (Code 401 Contacts) .156 [3.96] Contact Spacing x .200 [5.08] Row Spacing THIS IS A C.A.D. GENERATED DRAWING DO NOT MAKE MANUAL REVISIONS TO MASTER.

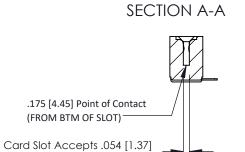
ISSUE NUMBER ORIGINAL





## **See Accompanying Pages for:**

- **Contact Bend Details**
- **Mounting Options**



to .070 [1.78] Thick P.C. Board

307 / 357 Card Edge Connector Part Number: 357-008-454-112

YOUR CONNECTION TO QUALITY & SERVICE

**EDAC INC** TORONTO, ONTARIO CANADA

THESE DRAWINGS AND SPECIFICATIONS ARE THE PROPERTY OF EDAC INC.,AND SHALL NOT BE REPRODUCED,OR COPIED OR USED AS THE BASIS FOR THE MANUFACTURE OR SALE OF APPARATUS WITHOUT WRITTEN PERMISSION.

	ACAD REFERENCE NO.	307 ENG MASTER	
	DRAWN: J.LEE	DATE: AUG. 11/09	
	CHECKED:	DATE:	
	SCALE: NTS	SHEET	OF 3
	DRAWING NUMBER		ISSUE
	307 Assembly		1





## **Mouser Electronics**

**Authorized Distributor** 

Click to View Pricing, Inventory, Delivery & Lifecycle Information:

EDAC:

357-008-454-112